









2020 NORTH COUNTY INDICATORS



Page left Intentionally blank



Making a path for positive change

In every community, there are leaders who set the course for positive change through their vision and guidance. Their work not only supports local needs, but inspires others to do the same.

San Diego North Economic Development Council, we proudly recognize your service to the community.

wellsfargo.com



Page left Intentionally blank







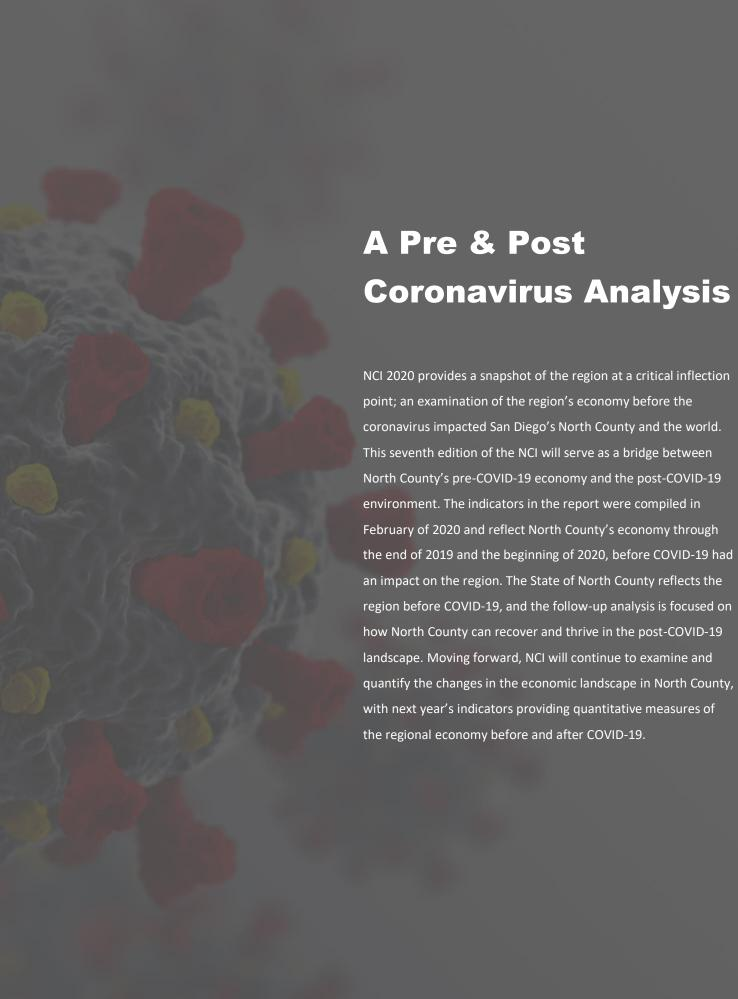




Introduction

The North County Indicators (NCI) are designed to provide a quantitative assessment of San Diego's North County and spark a more informed conversation about the region's future. This is the seventh iteration of the NCI. The 2020 North County Indicators includes 47 indicators and 76 data sets. The indicators are split into five categories - people, economy, innovation, education, and place, that are meant to provide a holistic measure of North County's economic eco-system.

In January of 2020, San Diego's North County (North County) had 1.2 million residents and just over 521,000 jobs. As a region, North County has a larger population than metropolitan areas like Salt Lake City or Tucson, and more jobs than Honolulu or Albuquerque. If North County were a state within the United States, it would be the 42nd largest state by population or employment.





Acknowledgments

BW Research and San Diego North Economic Development Council would like to thank: Wells Fargo, California State University San Marcos, the County of San Diego, Newland, Colliers, San Diego Gas and Electric, Tri-City Medical Center, CW Driver, MiraCosta College, Olivenhain Municipal Water District, and Classical Academies.

BW Research and San Diego North Economic Development Council would especially like to thank Doug Green and the entire Carlsbad High School video journalism program (CHSTV) for their work in producing a series of films that spotlight the North County economy.

This report has made possible by a generous grant from the County of San Diego's Neighborhood Reinvestment Grant program.

This report was authored by Josh Williams, Phil Jordan, and Nate Hunt, and designed by Veronica Williams of BW Research.

This report was managed and directed by W. Erik Bruvold of San Diego North Economic Development Council.

Table of Contents

INDICATOR SECTIONS

19 PEOPLE

A Changing
Population.
Healthcare.
Workforce & Income.



32

ECONOMY

Overall Employment. Industry Clusters & Job Quality. Economic Distress.



44

INNOVATION

Innovation Funding.
Startups and
Entrepreneurialism.
Research and
Development. Patents.



50

EDUCATION

Educational Attainment. Performance and Completions. Disadvantaged Populations.



59

PLACE

Housing. Transportation. Commercial Real Estate. Water.



- 5 Introduction
- 6 A Pre & Post Coronavirus Analysis
- **7** Acknowledgments
- 9 State of North County Pre-Coronavirus
- 12 How Does North County Blossom Post-Coronavirus?
- 18 San Diego's North County Region
- 69 Appendix A: Research Methodology
- 70 Appendix B: North County Cities and Zip Codes
- 72 Appendix C: Industry Cluster Definitions



State of North County Pre-Coronavirus

Through the beginning of 2020, North County continued to experience consistent employment growth and improving job quality. The region also faced a tightening labor market, growing housing challenges, and an uncertain macroeconomic environment. From 2014-2019, the region experienced 18 percent growth in tier 1 (higher-skill, higher paying) occupations; a rate greater than San Diego County, California, and almost 40 percent faster than the national average. Some of the key issues and trends identified when compiling this year's North County Indicators include:

North County's high concentration industry clusters are consistently growing & providing high wages

The region's high concentration industry clusters include Agriculture & Food; Biotechnology & Biomedical Devices; Building & Design; Defense, Aerospace & Transportation Manufacturing; Information & Communication Technologies (ICT); and Tourism, Hospitality & Recreation. All six of these standardized industry clusters grew over the last five years (2014-2019) and over the last 12 months (2018 to 2019). While some of these industries saw relatively modest employment growth between 2014 to 2019, more than half grew by much larger proportions. Employment grew by 17% in ICT, 29% in Building & Design, and a whopping 171% in Defense, Aerospace & Transportation Manufacturing between 2014-2019. Others industry clusters grew at rates reflective of more mature industries, including 4% growth among Biotechnology & Biomedical Devices and 8% in Agriculture and Food. All six of these key industry clusters for North County, except for Agriculture & Food and Tourism, Hospitality & Recreation, provide average annual earnings that are above \$69,000.

North County's K-12 educational system gets high marks

North County's K-12 schools performed above the California average in both Math and English Language Arts proficiency, for both the overall region and in each of the four areas. In general, the North County Central Coast and Central Inland performed well above average, higher than Santa Clara County or any other comparable Counties, while North County Coast and Inland were a few percentage points above the California average. It is worth noting, that North County's average spending per student was well below the California average as well. High School dropout rates were well below the California average for all areas in North County, except for North County's Coastal community, which saw higher than average dropout rates, largely because of the high portion of dropouts in Vista Unified School District. The one area that most of North County's K-12 schools can improve is the percentage of students that meet University of California and/or California State University requirements when graduating from High School. Only North County's Central Inland community was above the California average in this metric.

STEM Degree Production has increased considerably in North County, with more growth needed

Individuals with Science, Technology, Engineering and/or Math (STEM) college degrees continue to be in high demand among North County employers. This is particularly true for many of the region's high concentration industry clusters, such as Information & Communication Technologies (ICT), Biotechnology & Biomedical Devices, and Defense, Aerospace & Transportation Manufacturing. From 2009 to 2018, the annual capacity for producing STEM graduates in North County increased by almost 200 percent, more than 3 times the rate of growth in California. This considerable increase in educational capacity needs to continue as North County continues to see growth in the industries that require these degrees. Currently North County only has capacity to produce a little over 1 percent of California's STEM degrees, while accounting for over 3 percent of California's population.

North County's population continues to get older while the labor market tightens

The number of residents who are 65 years and older in North County increased by more than 35,000 (25 %) over the past five years (2014-2019). This growth is substantially higher than any other age cohort in North County. Simultaneously, the proportion of primary working aged residents (35 to 64 years old) declined by seven percent. While the aging of the population is happening all over the country, the rate is

considerably faster in North County and it has an impact on the tight labor market (2.6 percent unemployment in North County, see Table 14, page 27), the availability of housing, and the demand for services related to healthcare and transportation. The aging population is particularly challenging for the region as the combination of incoming workers and a growing number of retirees who are leaving the workforce results in the stock of workforce housing getting smaller and more expensive.

Household Incomes were rising in North County Areas where they are needed most

Median annual household incomes in North County increased by almost \$9,000 from 2017 to 2018. This represents an increase of approximately ten percent for North County. What may be even more notable was the largest proportional increase occurring in North County's Inland area (12%), which has the lowest median income by area in North County, and the smallest proportional increase occurring in North County's Central Coast area (6%), which has the highest median income. This data reverses an earlier trend pointed out in 2019's North County Indicators which identified a growing disparity between household income in North County's different areas. This data should be reexamined in future years to determine if the 2017 to 2018 median annual household income data by area was a one-time deviation from the larger trend of growing disparities between areas in North County or a reversal of that trend.



How Does North County Blossom Post-Coronavirus?

North County, like regions across the Country and the World, is wrestling with how to move from a quarantined economy to one that can recover and ultimately support the high quality of life and economic opportunity that we value. The following issues, ideas, and considerations for North County are meant to provide a more informed conversation about planning and rebuilding North County's economy.

ience &

The Rise of Science & Evolving Risk Factors

COVID-19 has been called a once in a generation challenge that could have as big an impact on the globe as World War II. While it is still too early in this war with the invisible virus to know its worldwide magnitude, like World War II, it is being felt on every continent and is exacting a considerable cost on most nations. However, unlike World War II, this war will not be won by military might and overall productive capacity, but will instead be decided by science, innovation, and our ability to quickly and effectively, research and develop novel solutions. In fact, many of the challenges we face in the 21st-century as a region and as a country will require a new way of approaching risk and the investments in infrastructure and people that go along with it. Whether we are looking at another health pandemic, more volatile weather due to climate change, or a considerable seismic event, North County faces risks that go well beyond the capacity of our military or national defense infrastructure to mitigate. As a region we need to build upon our industry, educational, and municipal leadership to improve and expand on our capacity for research and development of science-driven solutions.

North County's high-concentration industries that define the economic landscape, including ICT, Biotechnology & Biomedical Devices, and Defense, Aerospace & Transportation Manufacturing are all rooted in science, technology, and innovation. The firms that make up these industries in North County provide the foundation for science-driven research and development. The region will also require strong leadership that supports and remains

committed to the science and innovation ecosystem as well as educational institutions that are continually developing a healthy pipeline of scientists, engineers, and researchers, while also improving scientific literacy among North County's students and residents.

2

Reassessing Manufacturing and the Global Supply Chain

Evolving trade agreements, current and threatened tariffs, and now, COVID-19 have not only disrupted manufacturing, they have forced industries to reevaluate the costs and benefits of global but narrow supply chains. Businesses and the regions that support them are not only reexamining their international suppliers, they are working to understand how they might respond to reliability, tax, and quality control concerns that could require a larger portion of their supply chain to be produced locally or on a more distributed basis. This disruption to the supply chain could provide economic and employment opportunities for firms and individuals that could potentially support these manufacturers and their changing supplier relationships. The reevaluation of the global supply chain will be particularly important for North County, as the region has a high concentration of manufacturing employment. Approximately 10 percent of all employment in North County is classified under manufacturing, compared to only five percent county-wide. In California as a whole manufacturing represents about seven percent of all employment.

North County's largest manufacturing segments by employment are:

- Aerospace products and parts manufacturing (~8,400 North County jobs)
- Navigational, Measuring, Electromedical and Control instrument manufacturing (~7,800 North County jobs)
- Communications equipment manufacturing (~5,000 North County jobs)
- Medical equipment and supplies manufacturing (~4,500 North County jobs)
- Pharmaceutical and medicine manufacturing (~3,500 North County jobs)

These five industry segments within manufacturing represent approximately half of all manufacturing employment in North County. These segments are also largely connected to complex, highly integrated supply chains, as much of the work in the region is not actually assembling and producing products but engaged in research, development, and design.

These will require deep and focused conversations with leading companies engaged in manufacturing to fully understand their procurement processes and to identify key upstream industries that can be targeted for economic development assistance. For example, better understanding upstream supply

chains for unmanned aerial vehicles from General Atomics Aviation and Northrop can, in turn, inform economic development efforts designed to bring suppliers closer to those leading companies. These efforts will work to increase resilience across supply chains and create additional employment opportunities for North County residents.

3

Economic Resiliency in North County

In early February of 2020, when we began writing what North County should consider as it looks to the future and its regional vitality, economic resilience was the first theme we explored. Over the last few months, that initial theoretical exploration of regional economic resilience has become quite real, as sizable components of North County's economy have been shuttered, unemployment has jumped, and household income has declined, all in quick succession. The following discussion provides a framework for evaluating regional economic resilience and a preliminary assessment of where North County falls in this framework.

Regional economic resilience is a way of thinking about a region's ability to both a) resist a "shock event" (such as an economic recession, pandemic, or natural disaster) and to b) recover from such an event. Whether we are examining the macroeconomic shocks associated with September 11, 2001, the great recession of 2008 and 2009, and now COVID-19, these occur regularly, and more localized shocks like the North County fires of 2017, only add to the need for evaluating and strengthening regional economic resilience. This section breaks down regional resilience into four primary categories:

- 1) Industry cluster diversification and connectivity to larger markets; A region's diversity in industry clusters and economic activity plays a foundational role in a region's ability to resist macroeconomic downturns and to recover more quickly in the event of one. This is a real strength of the North County economy, which has a high-concentration of employment in high-paying, export-oriented industry clusters, including ICT, Biotechnology & Biomedical Devices, and Defense, Aerospace & Transportation Manufacturing. These industry clusters serve a broad range of customers and provide a diverse source of income for North County. (For more information on North County's industry cluster diversity see pages 34-37)
- 2) Household-level financial stability and resilience; Research¹ shows that households with lower debt-to-income ratios are more likely to resist the worst impacts from macroeconomic shocks and recover quickly from economic downturns. *North County households are mixed on this category*. San Diego County

¹ "Resilience in a Time of High Debt" OECD Economic Outlook, Volume 2017 Issue 2. https://www.oecd.org/economy/outlook/Resilience-in-a-time-of-high-debt-november-2017-OECD-economic-outlook-chapter.pdf

has a relatively high debt-to-income ratio, with North County resident's on average more affluent, and therefore likely to have somewhat lower debt-to-income ratios than their counterparts to the South. The data also shows that communities within North County have high levels of poverty and economic distress and will not be as resilient in the face of these powerful economic downturns. (For more information on North County resident's income and economic distress see pages 40-43)

- 3) Economic agility, entrepreneurship, and innovation; The ability to create new businesses, products or services or change a business dramatically in response to a disruption in the economic landscape is a valuable component in recovering quickly from an economic downturn. North County appears to be strong in this category, but more current and regionally specific data needs to be gathered to be confident in this initial assessment. North County boasts a high number of residents that are responsible for developing new patents and the growth in new businesses appears to be strong, although data is a few years old and not all of it is specific to North County. (For more information on North County's innovation and entrepreneurship activity see pages 44-49)
- 4) Regional infrastructure & preparedness for disasters, pandemics, and other disturbances. Regional, national, or global shocks will often test one or more aspects of a region's infrastructure and planning. The resilience of that infrastructure will often determine the ability of a region to resist a corresponding economic downturn and/or the speed of the economic recovery. North County's healthcare infrastructure appears to have responded well to the pandemic, but it has not experienced the intense demands on its healthcare system that **other regions have faced.** Healthcare infrastructure is only one aspect of the regional infrastructure that needs to be analyzed and potentially strengthened as we examine economic resilience. Examination of the infrastructure related to a region's bandwidth, electrical grid, water, transportation, and public safety services are all critical elements for a region's economic resiliency. Each of these infrastructure components should be evaluated regularly and considered for additional investment based on that evaluation. (For more information on North County's transportation and water systems see pages 64-68)

4

Rebuilding the Tourism & Hospitality Economy

In the beginning of 2020, Tourism, Hospitality & Recreation employed more people in North County than any of the other 15 industry clusters included in this analysis with almost 70,000 jobs in the region. Unfortunately, it is also the industry cluster that has been hit hardest by the initial response to COVID-19. By early April of 2020, employment in Tourism, Hospitality and Recreation had declined by over 30 percent². By the end of May this proportional drop in employment in Tourism, Hospitality & Recreation could be over 50 percent and a V-shaped recovery in this cluster is unlikely until an effective vaccine is circulating.

This substantial decline in employment and related threats to the tourism and hospitality economy has several implications and considerations for North County;

- Many of the region's lowest paid workers find themselves out of work and likely out of income with few or no other employment options.
 Tourism, Hospitality & Recreation was not only the largest employer in North County, it also has the lowest average annual earnings of the 16 industry clusters in the region.
- 2) Many of the region's youth develop valuable non-technical skills in their first job, and that is often in the Tourism & Hospitality sector. Whether it is learning how to deal with customers from a broad range of backgrounds or communicating effectively with supervisors and coworkers, this valuable education could be lost to the next generation who are entering the world of work.
- 3) Over the longer term one of North County's Hospitality's key value proposition is under long term threat as rising sea levels threaten coastal infrastructure and sand beaches. At present we know of no regional conversation that is leaning into the question of how to mitigate the deleterious impacts of beach erosion on our tourism industry and, should we lose key beaches, what additional value propositions can be developed in the market so as to continue to fuel tourism demand.
- 4) Lastly, Tourism, Hospitality & Recreation firms not only generate revenue for North County by bringing in people and their money from outside the region, they enhance the quality of life for the region's residents. It is also one of the most important sources of tax revenue for local cities largely being free of state constraints and set at a fairly high level of gross room revenue.

² "A Post Coronavirus Reality for the World of Work" BW Research Partnership, April 15, 2020. https://www.bwresearch.com/covid/docs/BWResearch_PostCoronavirusRealityWorldOfWork_April2020.pdf

Moving forward, if the Tourism, Hospitality and Recreation cluster continues to experience substantially diminished employment due to COVID-19, the region will need to develop a response to the challenges highlighted, particularly as they relate to the loss of employment to some of the region's most vulnerable working residents.

5

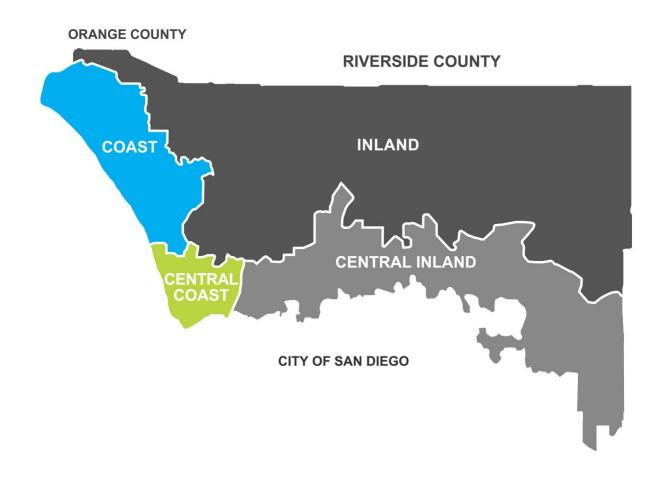
Education & Upskilling in a Time of Disruption

The educational landscape has changed drastically in a short period of time. For K-12, educators have had to, almost overnight, move their curriculum from a traditional class-based model to an online approach, with parents filling in to meet those teaching needs that cannot be met over computer. Many colleges and universities have also struggled to make this transition, with the added challenge that demand for their services will likely increase as more adults return to school to develop new skills that will better serve their employment opportunities, as people take advantage of the economic downturn by becoming more competitive in the new job market.

This disruption to North County's educational system has several implications that should be considered for the economic health of the region.

- 1) North County's largely high-performing K-12 educational system (see pages 52-54) is a critical component in attracting and retaining the talent that drives the region's key industry clusters such as ICT, Biotechnology & Biomedical Devices, and Defense, Aerospace & Transportation Manufacturing. The region will need to build upon this success and ensure that North County's K-12 system remains highperforming during and after the COVID-19 disruption.
- 2) The world of work is changing dramatically in a short-time, and both K-12, but particularly colleges and universities need to understand how their curriculum will need to respond to these changes. Educators will need to hear from industry stakeholders and applied researchers who will help find the new balance between the development of foundational skills and the evolution of technical skills that are needed by employers.

San Diego's North County Region



NORTH COUNTY'S JURISDICTIONS AND UNINCORPORATED AREAS

| COAST | CENTRAL COAST | INLAND | CENTRAL INLAND |
|--|--|---|---|
| Camp Pendleton Carlsbad Oceanside Vista | Cardiff by the Sea Del Mar Encinitas Rancho Santa Fe Solana Beach San Diego* (partial) | Bonsall Borrego Springs Escondido Fallbrook Palomar Mountain San Marcos Valley Center | Julian Poway Ramona San Diego* (partial) |

^{* =} Zip codes 92127, 92129, 92128, 92130



People

The people that live and work in a region are the critical ingredient for any long-run economic health and vitality. The indicators in this section help us understand how the population in North County is evolving and the role that people play in driving regional economic advantages, challenges, and opportunities.

SECTION 1: A CHANGING POPULATION

San Diego's North County population reached 1.2 million in 2019. This represents about 35% of San Diego County's total population and is just over 3% of California's residents. North County's population is larger than that of Westchester County in New York, Montgomery County in Maryland, and Contra Costa County in California. If it was its own city, North County would be the 10th largest in the nation.

Between 2014 and 2019, North County's population grew by nearly 4%, equating to an additional 41,000 people. This rate of growth is similar to that seen in broader San Diego County, slightly faster than the statewide average, and comparable to the growth seen in the United States overall. This population growth rate is considerably greater than that in neighboring Orange County (2%) and Los Angeles County (1%) over the same time period.

North County's Central Coast (Del Mar to Encinitas) continues to see the highest rate of growth in North County; between 2014 and 2019, the population increased by more than 5%. North County Inland (from San Marcos to Borrego Springs) also saw notable population growth, increasing by nearly 4% during this time.

North County's population continues to grow considerably older. The population aged 65 and older increased by 25%

between 2014-2019—a rate nearly three times faster than any other age cohort. This trend seems likely to continue, as those ages 45 to 64 make up 26% of the current population.

While a fifth (21%) of North County's population is foreign born, this proportion is lower than that of San Diego County, other surrounding counties, and California. North County also has a lower proportion of those who speak a language other than English (though many also speak English) than San Diego County and California overall. North

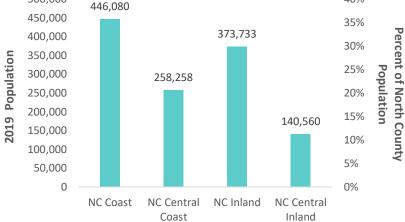
WHY DO THESE INDICATORS MATTER?

Analyzing North County's changing population allows us to better understand the driving forces of changes that will ripple throughout North County. Population demographics provide insights into supply and demand for healthcare, education, local restaurants and shops, training, childcare, and recreation.

County Inland is the only subregion where more than a third of the population speaks a language other than English³ (Figure 5).

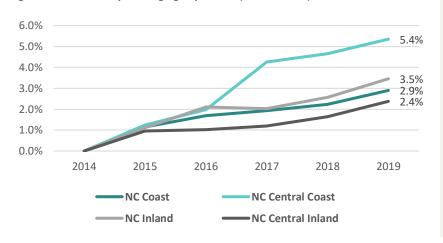
500,000 40% 446,080 450,000 35% 373,733 400,000 30% 350,000

Figure 1. North County's Population by Area (2019)⁴



The central sub regions (Central Coast and **Central Inland) only** account for a third (33%) of North County's population.





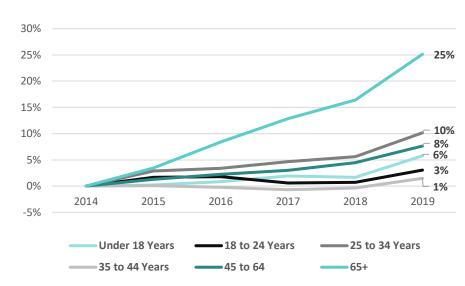
North County's Central Coast continues to see accelerating population growth.

³ Many of these other language speakers also speak English.

⁴ Emsi 2020.1 QCEW and Non-QCEW

⁵ Emsi 2020.1 QCEW and Non-QCEW

Figure 3. North County's Changing Population by Age (2019)⁶



37% of all population growth in North County was driven by residents 65 years and older.

25%

Growth rate for residents 65 years and older.

According to a recent Kauffman Indicators of Entrepreneurship report, in 2018, immigrants were nearly twice as likely to be entrepreneurs and accounted for 30% of the nation's new entrepreneurs.

⁶ Emsi 2020.1 QCEW and Non-QCEW

Figure 4. North County Foreign-Born Population (2018)⁷

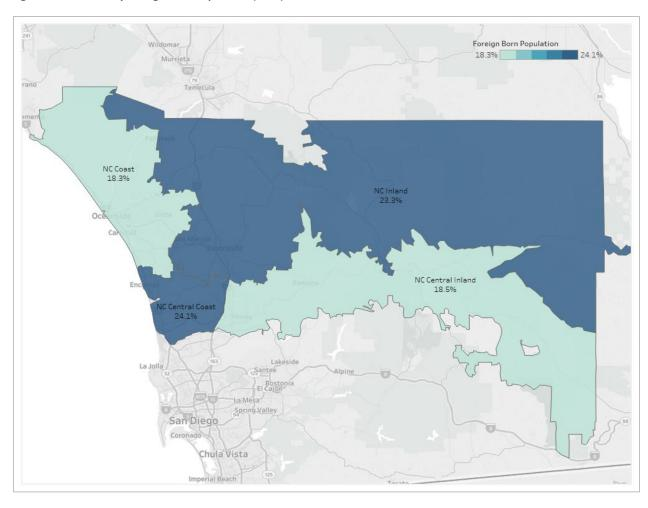


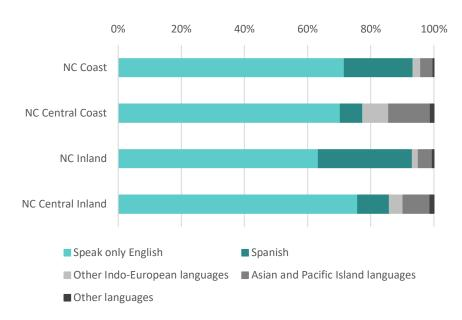
Table 1. Foreign-Born Population Comparison (2018)⁸

| United | All North | Riverside | San Diego | California | Orange | Los Angeles | Santa Clara |
|--------|-----------|-----------|-----------|------------|--------|-------------|-------------|
| States | County | County | County | | County | County | County |
| 13.7% | 21.1% | 21.4% | 23.6% | 26.9% | 29.7% | 34.0% | 39.0% |

 $^{^{\}rm 7}$ U.S. Census Bureau, 2014–2018 American Community Survey 5-Year Estimates.

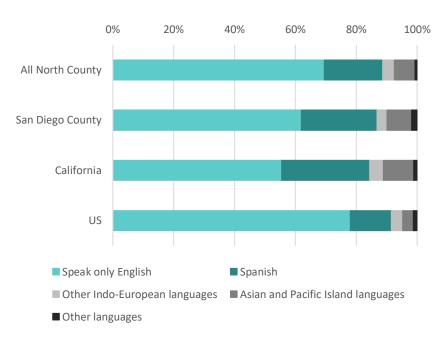
⁸ U.S. Census Bureau, 2014–2018 American Community Survey 5-Year Estimates.

Figure 5. Languages Spoken in North County (5 years and older) (2018)9



It is important to note that for the indicators of languages spoken, those in the Spanish, Other Indo-European, Asian & Pacific Island, and Other categories are not necessarily monolingual and may speak English as well.

Figure 6. Languages Spoken Comparison (5 years and older) (2018)¹⁰



North County has a larger proportion of those who speak only English than broader San Diego County and the state, though the proportion is still smaller than the national average.

⁹ U.S. Census Bureau, 2014–2018 American Community Survey 5-Year Estimates.

¹⁰ U.S. Census Bureau, 2014–2018 American Community Survey 5-Year Estimates.

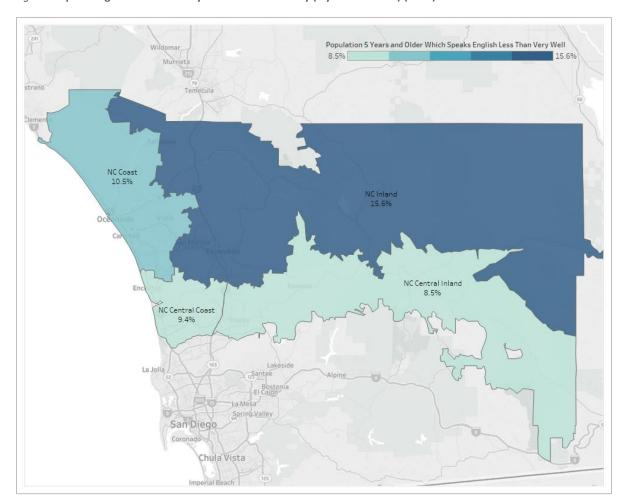


Figure 7. Speak English Less than Very Well in North County (5 year and older) (2018)¹¹

As a whole, North County has a lower percentage of residents who reported speaking English less than "very well" than California and other comparable regions in the state.

Table 2. Speak English Less than Very Well Comparison (5 year and older) (2018) 12

| United | All North | San Diego | Riverside | California | Orange | Santa Clara | Los Angeles |
|--------|-----------|-----------|-----------|------------|--------|-------------|-------------|
| States | County | County | County | | County | County | County |
| 8.3% | 11.5% | 13.6% | 15.7% | 17.4% | 18.7% | 19.3% | 23.0% |

 $^{^{\}rm 11}$ U.S. Census Bureau, 2014–2018 American Community Survey 5-Year Estimates.

¹² U.S. Census Bureau, 2014–2018 American Community Survey 5-Year Estimates.

Figure 8. Race & Ethnicity Comparison (2018)¹³ 0% 20% 100% 40% 60% 80% All North County **North County has a** San Diego County greater population of white individuals than the California county, state, and national average. US White

Figure 9. Hispanic Population (2018) 14

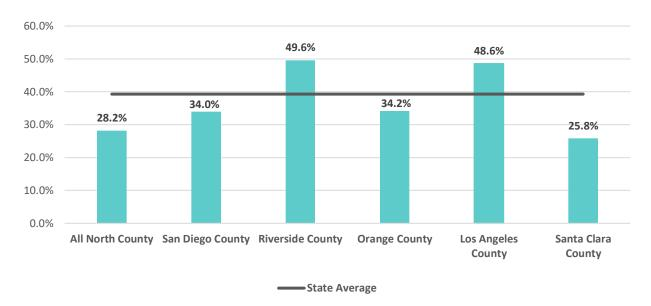
■ Black or African American
■ American Indian & Alaska Native

■ Two or more races

■ Native Hawaiian and Other Pacific Islander

Asian

Other



¹³ U.S. Census Bureau, 2014–2018 American Community Survey 5-Year Estimates.

¹⁴ U.S. Census Bureau, 2014–2018 American Community Survey 5-Year Estimates.

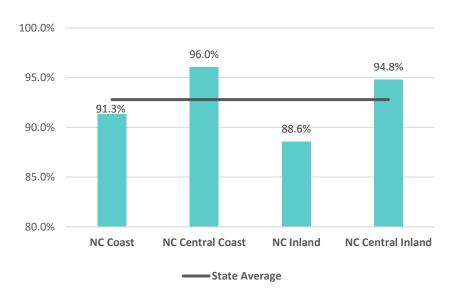
SECTION 2: HEALTHCARE

Fewer than one in ten (8%) North County residents do not have access to insured healthcare. Insurance rates vary among subregions in North County; in North County Inland, 11% do not have health insurance while that rate is only 4% in North County Central Coast. North County's population with healthcare insurance is slightly above the averages for San Diego County and the United States, though lower than the state average.

WHY DO THESE INDICATORS MATTER?

Access to insured healthcare remains a challenge for many households across the U.S. Tracking healthcare coverage is important because a lack of coverage may substantially strain the household budgets and savings and decreases the region's overall economic resilience. Additionally, high rates of uninsured patients could negatively impact healthcare providers in North County, lowering their capacity to make the investments in infrastructure, new technologies, and expanding facilities and staff to aid the aging population.

Figure 10. Healthcare Insured Rate in North County (2018)¹⁵



Healthcare insured rates vary greatly by educational attainment. Nearly three in ten North County residents without a high school diploma lack health insurance. The number of those without health insurance decreases to 13% among those who have obtained only a high school diploma.

¹⁵ U.S. Census Bureau, 2014–2018 American Community Survey 5-Year Estimates.

Figure 11. Healthcare Insured Rate by Educational Attainment

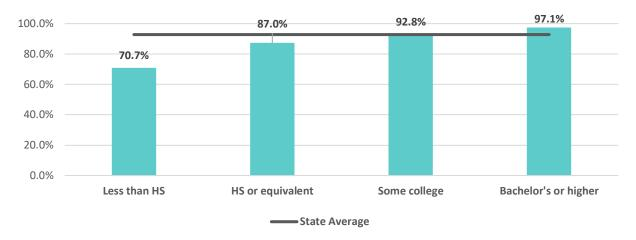
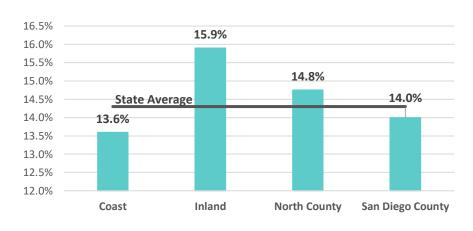


Table 3. Healthcare Insured Rate Comparison (2018)¹⁶

| Los Angeles | United | San Diego | Riverside | All North | California | Orange | Santa Clara |
|-------------|--------|-----------|-----------|-----------|------------|--------|-------------|
| County | States | County | County | County | | County | County |
| 91.0% | 91.1% | 91.6% | 91.9% | 92.0% | 92.8% | 93.0% | 95.9% |

Figure 12. Percent of population who has smoked cigarettes within the past 12 $\rm months^{17*}$

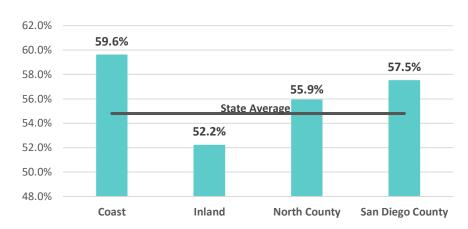


North County has a greater percentage of those who had recently smoked cigarettes than the San Diego County and state averages.

 $^{^{\}rm 16}$ U.S. Census Bureau, 2014–2018 American Community Survey 5-Year Estimates.

 $^{^{17}}$ "Live Well San Diego" County of San Diego Health and Human Services Agency

Figure 13. Percentage of population that spends two or more hours exercising a week^{18*}



While North County overall has a higher percentage of those who exercise regularly than the state average, North County Inland has a lower percentage than the state and county-wide averages.

SECTION 3: WORKFORCE & INCOME

There are nearly 46,000 workers who leave North County to go to work. More than half of these workers are in

higher paying Management, Business, Science, and Art Occupations (Figure 13).

Within North County, North County Inland has the greatest number of workers who work outside of their sub-region; a net 28% of residents there work outside of the North County Inland sub-region. North County Coastal and Central Inland, in net, import 6% and 7% of their workforce from outside their sub-region (Figure 15).

Median household incomes vary considerably across North County; the median household income in North County Central Coast is nearly twice that in North County Inland.

WHY DO THESE INDICATORS MATTER?

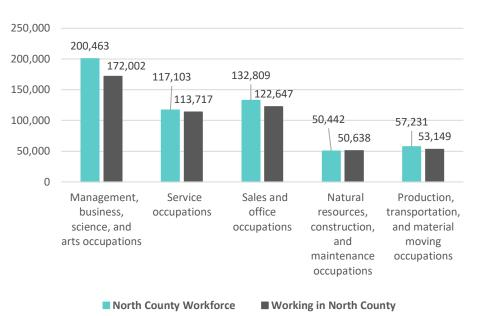
Because North County is surrounded by other hubs of employment (including the City of San Diego and Orange County), it is important to consider the net flow of workers in and out of North County and the types of occupations workers leaving and entering North County hold. This metric is particularly important for North County as it continues to transition towards being an independent and dynamic economy.

^{*}These subregions do not exactly match the subregional definitions utilized throughout the report. "Coast" combines both Central Coast and Coast, and "Inland" combines both Central Inland and Inland definitions throughout this report.

^{18 &}quot;Live Well San Diego" County of San Diego Health and Human Services Agency

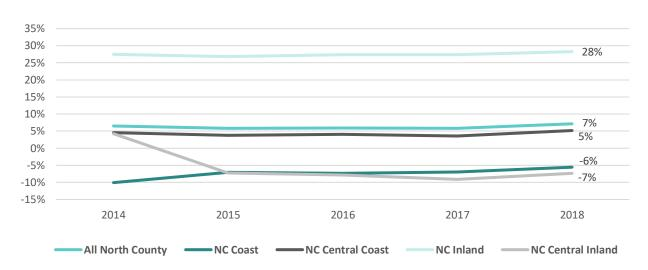
^{*}These subregions do not exactly match the subregional definitions utilized throughout the report. "Coast" combines both Central Coast and Coast, and "Inland" combines both Central Inland and Inland definitions throughout this report.

Figure 14. North County's Resident Workforce vs. Working in North County (2019)¹⁹



North County has about 28,000 residents working in "Management, Business, Science, and Arts" net jobs commuting to jobs outside of North County.

Figure 15. Net Share of Exported Workers from Sub-Region



Median Household Incomes increased by over 10 percent in NC Inland from 2017 to 2018, the most of any area in North County.

_

¹⁹ Emsi 2020.1 QCEW and Non-QCEW

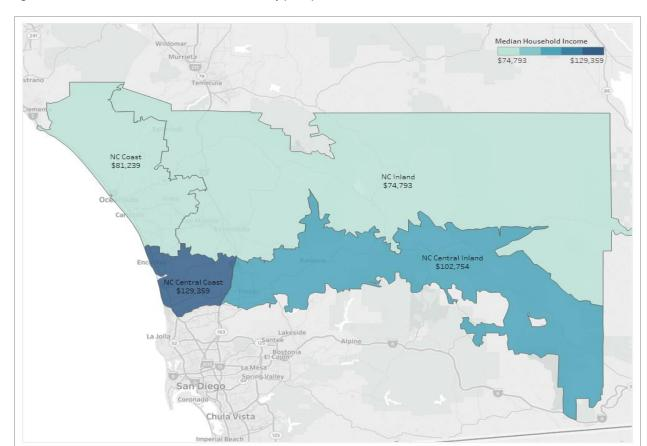


Figure 16. Median Household Income in North County (2018)²⁰

There are more than twice as many, proportionally, high-income households in North County Central Coast as are in North County Inland, even though the subregions are adjacent. There are affluent neighborhoods, such as Rancho Santa Fe or Fairbanks Ranch, that are less than 10 miles from economically challenged neighborhoods, such as northern Downtown Escondido.

²⁰ U.S. Census Bureau, 2014–2018 American Community Survey 5-Year Estimates.

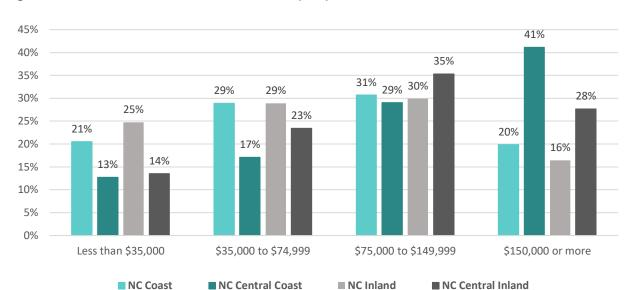


Figure 17. Median Annual Household Income Distribution (2018)²¹

North County has higher median household incomes than the rest of the county, state, and nation.

²¹ U.S. Census Bureau, 2014–2018 American Community Survey 5-Year Estimates.



Economy

The complexity and diversity of regional economies require analysis across numerous dimensions in order to achieve a comprehensive picture of the economy. The indicators in this section provide a variety of perspectives that, in aggregate, demonstrate the strengths, challenges, nuances, and resiliency of the North County economy and its residents.

Beyond the traditional employment numbers, the indicators included in this section cover industry clusters, which highlight the intertwining relationships between firms and their supply chains. Analysis of clusters often reveals regional competitive advantages, as is the case with Information and Communication Technology cluster and Biotechnology and Biomedical Devices cluster in North County. Additionally, the Economy Indicators include job quality. During times of low unemployment, job quality is especially relevant as factors such as low wages, few benefits, and little opportunity for career advancement provide a more nuanced story about the economic well-being of residents in a region. The various dimensions in this section highlight the complexities of the North County economy and its workforce, and suggest that the region continues to grow, both in quantity and quality of jobs.

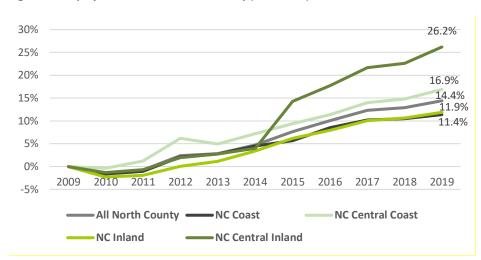
SECTION 1: OVERALL EMPLOYMENT

Between 2017 and 2019, employment in North County increased by 2.4%. This growth rate is about equivalent to that seen across broader San Diego County, but slightly slower than some nearby counties and California overall. Employment in North County Central Inland grew at the fastest rate of all North County sub-regions, adding more than 2,000 jobs over the past two years. Unemployment across North County is lower than nearly all surrounding regions and, at only 2.4%, suggests that employers are struggling to find workers in the tight labor market.

WHY DO THESE INDICATORS MATTER?

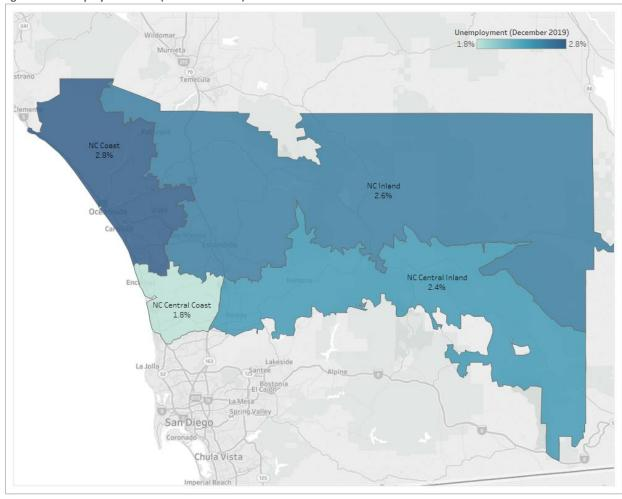
The number of jobs, as well as the change in number over time, is often the first metric used to evaluate any given economy. Analyzing the growth in employment and changes in unemployment provide immediate insights into the state of the economy. Consistent job growth, and particularly growth comparative to that seen in surrounding regions, signals that an economy is still growing and expanding.

Figure 18. Employment Growth in North County (2009-2019)²²



North County
Central Inland has
experienced
substantial growth
since 2009; much of
this fueled by
companies like
Northrup Grumman
and Acutus Medical.

Figure 19. Unemployment Rate (December 2019)



²² Emsi 2020.1 QCEW and Non-QCEW

Table 4. Employment (2019) and Employment Growth (2017-2019)

| | Employment | Growth (2017-2019) | Unemployment (December 2019) |
|--------------------|------------|--------------------|---------------------------------|
| All North County | 528,738 | 2.4% | 2.6% |
| San Diego County | 1,606,423 | 2.5% | 2.8% |
| Orange County | 1,685,666 | 2.8% | 2.4% |
| Los Angeles County | 4,644,754 | 2.3% | 4.0% |
| Riverside County | 771,953 | 4.9% | 3.7% |
| Santa Clara County | 1,141,789 | 3.5% | 2.2% |
| California | 18,125,523 | 2.8% | 3.7% |

SECTION 2: INDUSTRY CLUSTERS & JOB QUALITY

Robust industry clusters play a crucial role in a region's economy. Industry clusters with relatively high concentrations of employment in North County, such as Defense, Aerospace, and Transportation Manufacturing, and Biotechnology and Biomedical Devices, have far-reaching effects on the region's economy and workforce.

Industry clusters have become the fundamental basis for understanding and evaluating regional economies. Industry clusters are closely affiliated industries that often work together in supply chains or through other relationships to create value that exceeds their individual parts. This grouping of industries allows for a quick identification of the keystone economic drivers in a region.

WHY DO THESE INDICATORS MATTER?

As noted above, industry clusters provide immediate insight into North County's largest drivers of employment and the interconnectedness of the region's firms. Industry clusters provide a macro-scale understanding of the past, present, and future for the region. Conversely, job quality analysis provides a micro-scale picture of what jobs in North County—and the lives of those of hold those jobs—look like. In unison, these two metrics highlight some of the nuances of the North County economy.

Additionally, job quality provides a deeper understanding of what types of employment opportunities exist in North County, and the livelihoods that they offer. While North County continues to see an increase in tier 1 (higher-skill, higher-paying) jobs, nearly half (46%) of the region's employment are tier 3 (lower-skill, lower-paying) jobs. When viewed through the context of high costs of living in North County, it can be understood that a notable number of North County residents struggle to make ends meet.

Between 2009 and 2019, Biotechnology and Biomedical Devices added more than 6,300 jobs. A majority of these jobs were in Medical Laboratories, Electromedical and Electrotherapeutic Apparatus Manufacturing, and Research and Development in Biotechnology.

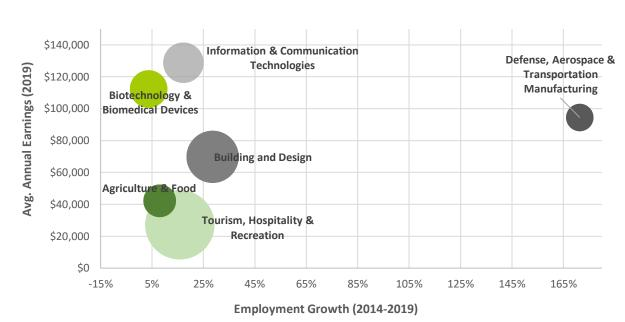


Figure 20. High-Concentration Industry Clusters in North County*23

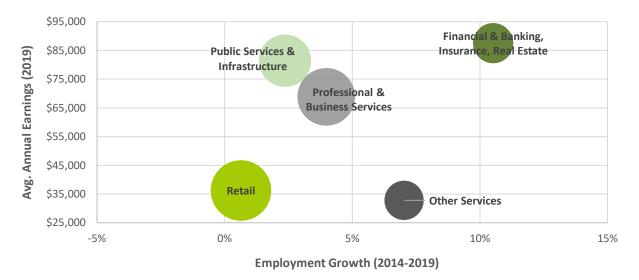
Of the high-concentration industry clusters, four out of six saw strong employment growth between 2014 and 2019.

-

^{*}Size of bubble is relative to the number of jobs in 2019

²³ Emsi 2020.1 QCEW and Non-QCEW

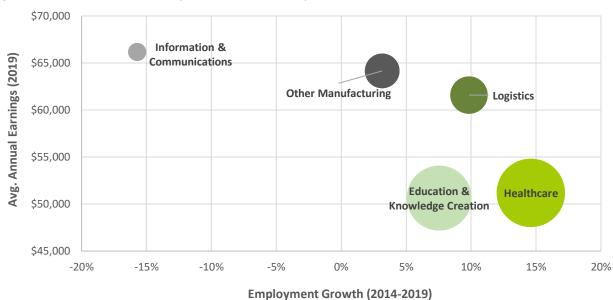
Figure 21. Average Concentration Industry Clusters in North County *24



^{*}Size of bubble is relative to the number of jobs in 2019

Healthcare continued to see strong growth in North County, and Home Healthcare Services accounted for a substantial portion of this growth.

Figure 22. Low-Concentration Industry Clusters in North County*25



*Size of bubble is relative to the number of jobs in 2019

²⁴ Emsi 2020.1 QCEW and Non-QCEW

²⁵ Emsi 2020.1 QCEW and Non-QCEW

Craft Beer and Beverages have continued to grow across North County, adding more than 1,000 jobs between 2014-2019.

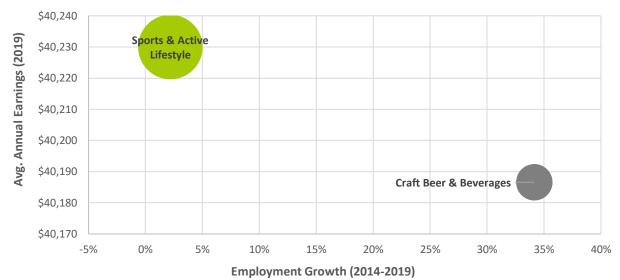


Figure 23. Niche Industry Clusters in North County

^{*}Size of bubble is relative to the number of jobs in 2019

Job Quality

An analysis of job quality provides an understanding of the types of jobs and workers in North County, as well as the typical range of pay associated with those jobs. These details add context to general employment numbers and reveal insights into the opportunities available to the workforce, the workforce's ability to earn living wages, and economic resilience.

TIER 1 OCCUPATIONS

Tier 1 occupations are typically the highest-paying, highest-skilled occupations in the economy. This occupational category includes positions such as managers (e.g., Chief Executives and Sales Managers), professional positions (e.g., Lawyers and Physicians), and highly skilled technology occupations, such as scientists, engineers, computer programmers, and software developers.

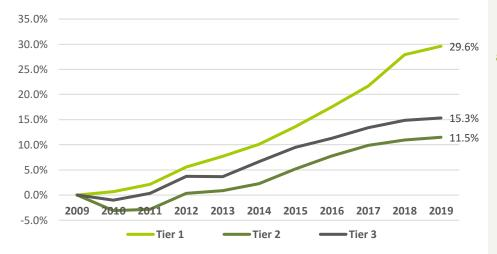
TIER 2 OCCUPATIONS

Tier 2 occupations are typically the middle-skill, middle-wage occupations. This occupational category includes positions such as technicians, teachers, office and administrative positions (e.g., Accounting Clerks and Secretaries), manufacturing, operations, and production positions (e.g., Assemblers, Electricians, and Machinists).

TIER 3 OCCUPATIONS

Tier 3 occupations are typically the lowest-paying, lowest-skilled occupations that have historically provided the largest portion of employment in the region. These occupations include positions such as security guards, food service and retail positions, building and grounds cleaning positions (e.g., Janitors), and personal care positions (e.g., Home Health Aides and Child Care Workers).





Representation by race and ethnicity across job tiers is not equal. Asian individuals are over-represented among tier 1 jobs while Hispanic or Latino individuals are over-represented among tier 3 jobs.

38

²⁶ Emsi 2020.1 QCEW and Non-QCEW

70% 61% 60% 52% 50% 41% 37% 40% 30% 23% 21% 18% 20% 9% 11% 7% 4% 10% 3% 3% 3% 1% 0% 0% 0% 0% 0% 0% Hispanic or White **Black or African** American Asian **Native** Two or More Latino **American** Indian or Hawaiian or Races Alaska Native **Other Pacific** Islander

■ Working Age Population (18-64)

Figure 25. Racial and Ethnic Representation by Occupational Tier (2019)

Aircraft Manufacturing and Electromedical and Electrotherapeutic Apparatus Manufacturing industries added the most tier 1 jobs between 2009-2019.

■ Tier3

■ Tier1

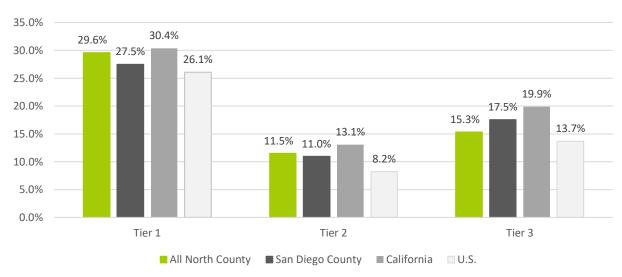


Figure 26. Growth by Occupational Tier (2009-2019)²⁷

-

²⁷ Emsi 2020.1 QCEW and Non-QCEW

Table 5. Job Quality Composition by Subregion (2019)

| | Tier 1 | Tier 2 | Tier 3 |
|-------------------|--------|--------|--------|
| NC Coast | 24.7% | 30.2% | 45.1% |
| NC Central Coast | 27.4% | 26.3% | 46.3% |
| NC Inland | 19.4% | 32.6% | 48.0% |
| NC Central Inland | 25.8% | 31.3% | 42.9% |

Table 6. Job Quality Composition (2019)

| | Tier 1 | Tier 2 | Tier 3 |
|------------------|--------|--------|--------|
| All North County | 24.1% | 30.1% | 45.8% |
| San Diego County | 25.3% | 29.7% | 44.9% |
| California | 23.1% | 30.0% | 46.8% |
| United States | 21.8% | 32.8% | 45.4% |

SECTION 3: ECONOMIC DISTRESS

Economic distress requires an examination of both the challenges households are facing in the current economic environment as well as an assessment of economic resilience and how the region can endure and recover from an economic downturn.

While poverty rates are considerably higher in certain geographic pockets around North County, the relatively high regional-specific costs in North County mean that living wages are considerably higher than national rates. Living wages, in comparison to poverty rates, include regional differences in costs of housing, food, energy, and other essentials. The living wage in North County is about \$69,000 per year for a family of four (one

WHY DO THESE INDICATORS MATTER?

North County is among the more expensive regions to live in in the United States. The high costs of living mean that many families may struggle to meet other daily household needs. It likely impacts savings rates and the ability of individuals and families to accumulate household wealth and stability. A sizable population that is struggling to make ends meet can also suppress local economies, as depressed purchases of goods and services can have multiplier effects throughout the region.

parent working). This means that at least 29% -- nearly a third of households—are likely struggling to get by. This is further evidenced by the fact that it would take about two tier-3 jobs (lower-skill, lower paying) or about one-and-a-fifth tier 2 jobs for a family of four (one parent working) to achieve the living wage in North County.

San Diego County's relatively high debt-to-income ratio is also a cause for concern as we consider economic resilience; on average, households in San Diego County have nearly \$2 of debt for every dollar of annual income. Eurthermore, the decline in this ratio—a trend observed nationally and statewide—is occurring at a slower rate than regional neighbors such as Orange and Los Angeles Counties.

Living wages are calculated by factoring the local costs of food, childcare, medical expenses, housing, transportation, and other factors. Poverty rates do not account for these local differences.

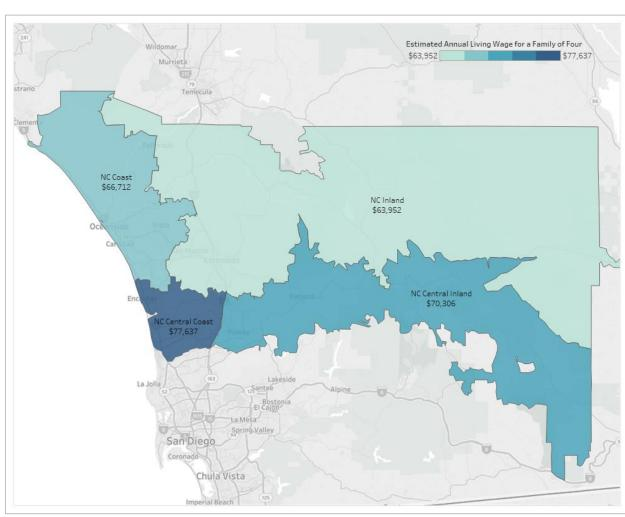


Figure 27. Estimated Annual Living Wage for Family of Four in North County (2018)²⁹

²⁸ It is worth noting that this figure does not include student loan debt—a factor which is increasing in scale across the country.

²⁹ Estimates for Family of Four (one adult working, two children)

Median household incomes, particularly in North County Coast and Inland, are not much higher than the living wages for these regions.

Figure 28. Number of Jobs Needed to Achieve a Living Wage

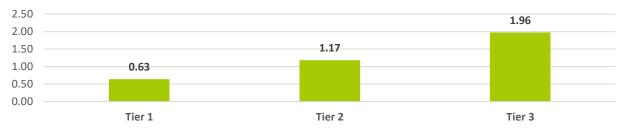
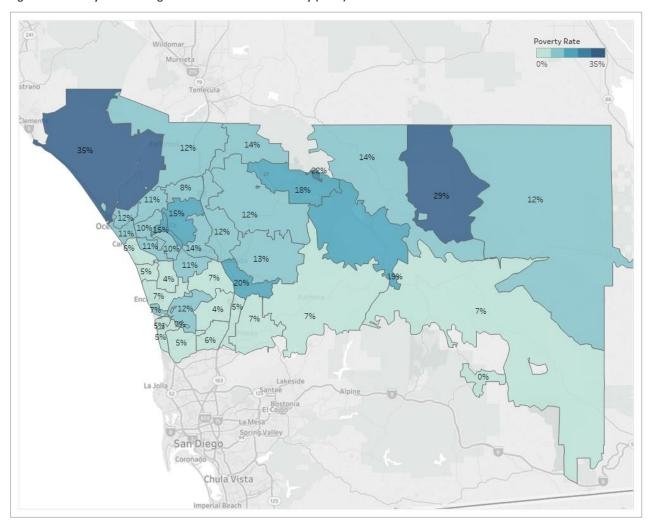


Figure 29. Poverty Rate Among All Residents in North County (2018)³⁰

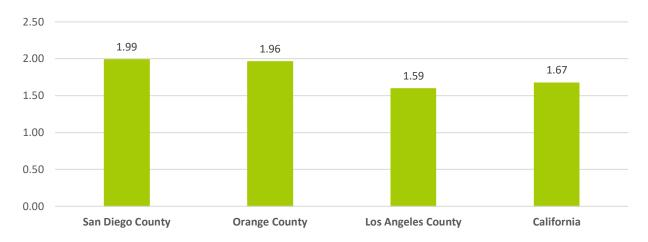


Source: MIT Living Wage Calculator. http://livingwage.mit.edu/

³⁰ US Census Bureau, 2013–2017 American Community Survey 5-Year Estimates.

San Diego County households have a debt-to-household income ratio that is greater than that in surrounding counties and the state. High debt-to-income ratios can hamper resilience in the event of economic downturn.





³¹ Board of Governors, United States Federal Reserve, 1999-2018.

³² These ratios do not include student loan debt.



Innovation

Innovation is a buzzword that is increasingly used in hyperbole, but it remains invaluable to a region's economy. The creation of new products and services is paramount to North County's economy as it has developed industries, such as Biotechnology, Genomics, and Information and Communication Technology, both in conjunction with and independently of broader San Diego County. New products and services generate new sources of employment, attract funding and investors, and draw global attention to North County.

Innovation can take many forms, and thus requires a number of metrics for proper assessment. This section of indicators includes metrics such as venture capital raises, number of regional businesses, research and development funding, and patent approvals by inventors living in North County. Collectively, these indicators show that innovation in North County continues to rise across stages of product development from the earliest stages (research and development) to final product development and scaling of production (late-stage venture capital).

SECTION 1: INNOVATION FUNDING

Venture capital funding is an indicator for a range stages of innovation and includes everything from grants that support early stages of experimenting and prototyping to later-stage development and commercialization funded through IPOs and venture capital. Figure 32 shows the steep climb of total innovation funding raised by businesses headquartered in North County.

In all, businesses in North County attracted more than \$2.6 billion in innovation funding between 2014 and 2019. The coastal sub-regions (North County Coast and Central Coast) tended to draw the most innovation funding. Carlsbad attracted more than \$1.7 billion alone in innovation funding, while Encinitas acquired more than \$345 million.

WHY DO THESE INDICATORS MATTER?

Innovation funding captures a broad swath of innovation activity across a range of product development stages. Since funding is critical to virtually any innovative activity, the presence of it is indicative of innovation.

The largest capital raise in 2019 was a \$100 million Series A raise for CommonGrounds Workspace. CommonGrounds Workspace is headquartered in Carlsbad.

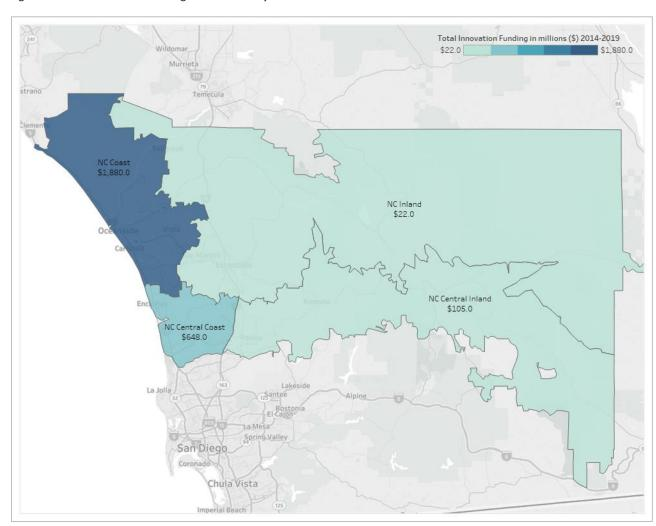
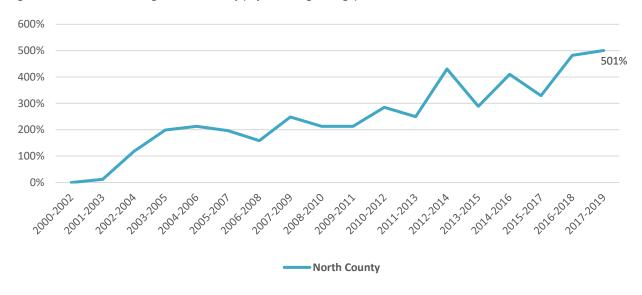


Figure 31. Total Innovation Funding in North County from 2014 to 2019³³

³³ Crunchbase





SECTION 2: STARTUPS AND ENTREPRENEURIALISM

The growth in the number of businesses in a region is an indicator of a region's business climate. Business growth in North County, as well as broader San Diego County, has been robust. North County Coast and Central Coast have seen the greatest increase in number of business establishments from 2012 to 2017, each growing by 13%. The number of North County Inland businesses grew at a little under 11%, which was slower than the North County average (12%). North County Central Inland saw the slowest growth in business counts, increasing by less than 7% during this time. San Diego County's business birth-to-death ratio highlights that the County's business growth has trended closely with, though at a slightly higher proportion than, that of the overall state.

Figure 33. Net Growth in Number of Businesses, 2012-2017

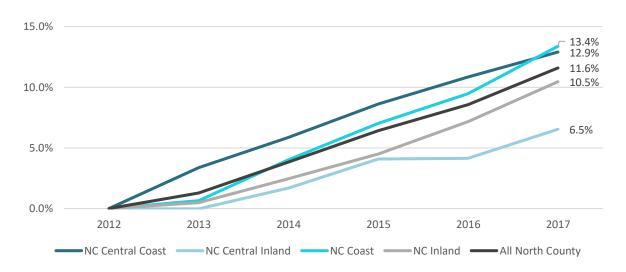
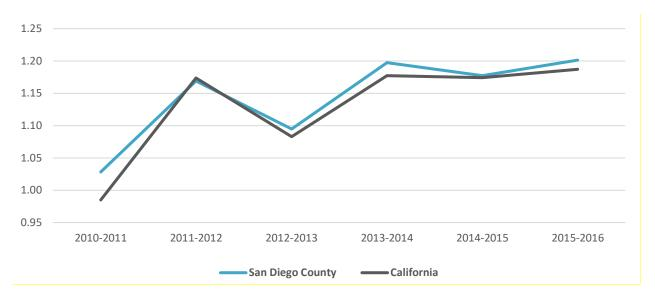


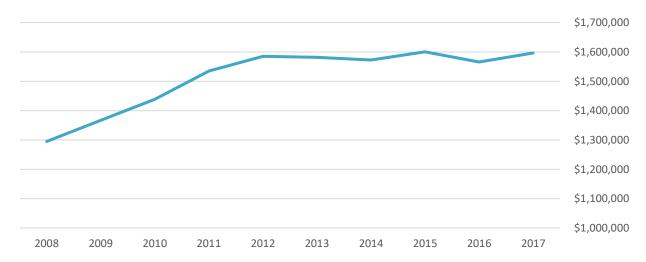
Figure 34. San Diego County Business Birth to Death Ratio



SECTION 3: Research and Development

San Diego County and North County are increasingly hubs for research and development activities, which is often the source of many start-ups and entrepreneurs. UC San Diego was the greatest source of R&D expenditures, receiving and granting more than \$1.1 billion for research and development in 2017. North County residents received a record amount of Small Business Innovation Research (SBIR) and Small Business technology Transfer (STTR) funding in 2018, receiving more than \$4.8 million in research grants.

Figure 35. Research and Development Expenditures in San Diego County Universities (\$1,000s)



The largest value SBIR/STTR grant in 2018 in North County was for development of a companion robot to prevent neuro-cognitive decline (such as Alzheimer's or dementia). Advanced Brain Monitoring, the grant recipient, received \$410,000 in research funding.

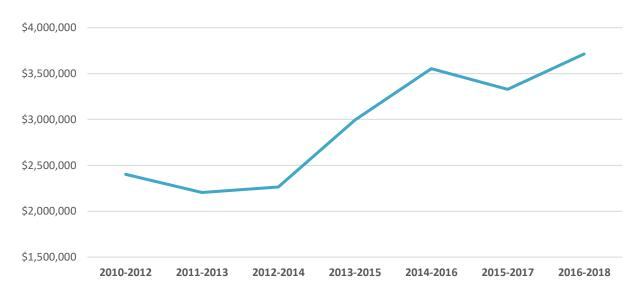


Figure 36. SBIR and STTR Grant Receipts in North County

SECTION 4: PATENTS

Patents are one of the earliest steps an inventor or entrepreneur takes when creating a novel product or design. Patents often lead to new products, new businesses, and even encourage other new ideas. The number of approved patents by North County inventors more than doubled between 2006 and 2019, suggesting that the region's inventiveness and entrepreneurialism continues to grow.

WHY DOES THIS MATTER?

Patents are good leading indicators of innovation since they are often one of the first steps an inventor or entrepreneur takes upon coming up with a new invention, product, or technique.

North County Coast had the greatest number of patents by residents granted in 2019. Carlsbad and Encinitas were the most common locations.

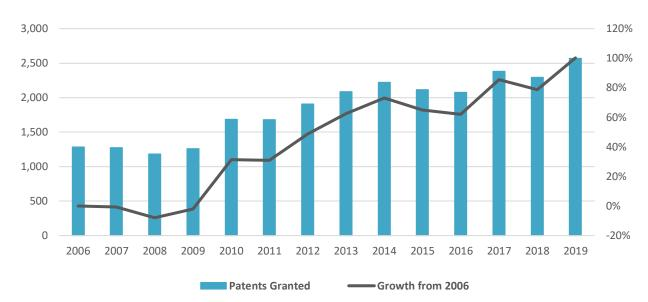


Figure 37. Approved Patents by Inventors in North County 2006-2019³⁴

³⁴ USPTO PatentsView Data Query. Search was done on the inventor database using inventor last known location by city.



Education

Education is increasingly important in the world of work. As technology plays a growing role both in and out of the office, a population that can learn, communicate, understand new technologies, and think critically is crucial to North County's future workforce. These indicators address the educational attainment of the current working population, as well as the educational success and challenges of the youth and young adults that represent the future workforces of North County.

In aggregate, these metrics highlight North County's success in education. More than four-in-ten adults have a bachelor's degree or advanced degree, and the proportion of adults without a high school diploma is notably lower

than surrounding counties. North County's current students are also doing relatively well in their educational pursuits, exceeding state proficiency averages of in both Math and English Language Arts (ELA).

However, a close examination of these indicators suggests this success is not uniform across North County. North County Coast high school students average a 13% dropout rate among their 4-year cohort, and all North County sub-regions, except for North County Central Inland, had a lower percentage of students who met the UC/CSU requirements than the statewide average.

WHAT ARE WE MEASURING & WHY DOES IT MATTER?

The North County Education Indicators include the current educational attainment of the adult population, as well as a substantial examination of key metrics along the education pipeline, ranging from youth and young adults to college graduates. Education is increasingly important in the world of work, and the educational progress and success of North County's youth will play a substantial role in the region's future.

SECTION 1: EDUCATIONAL ATTAINMENT

North County has an exceptionally well-educated population. More than 43% of North County's population 25 and older have a bachelor's degree or higher. This rate is considerably higher than statewide average (35%) and comparable counties, with the exception of Santa Clara County. High rates of educational attainment among the working aged population is important to economic development, as it signals to businesses and entrepreneurs that the region has an adequate workforce to support their talent needs.

WHY DOES THIS MATTER?

A region's educational attainment often provides insights into the region's workforce and workforce potential. A highly educated adult population, for example as seen in North County, suggests that the local workforce is likely well equipped to support innovative and technology-based industries that require advanced degrees.

North County has a high percentage of adults with post-graduate degrees, driven predominantly by the North County Central Coast.

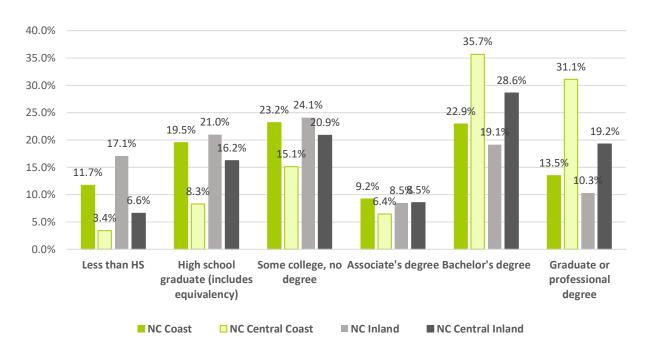


Figure 38. Educational Attainment for Working Aged Adults (25 and older) in North County (2018)35

-

³⁵ U.S. Census Bureau, 2014–2018 American Community Survey 5-Year Estimates.

Table 7. Educational Attainment for Working Aged Adults (25 and older) Comparison (2018)³⁶

| | No High School Diploma | High School Graduate | Some College, No Degree | Associate Degree | Bachelor's Degree | Postgraduate Degree |
|-----------------------|------------------------------|-------------------------|-------------------------------|---------------------|----------------------|------------------------|
| All North County | 10.6% | 16.9% | 21.2% | 8.3% | 25.6% | 17.5% |
| San Diego County | 12.7% | 18.5% | 22.3% | 8.2% | 23.1% | 15.3% |
| Orange County | 13.9% | 17.2% | 20.1% | 7.8% | 26.4% | 14.7% |
| Los Angeles County | 20.6% | 20.6% | 19.1% | 7.1% | 21.3% | 11.2% |
| Riverside County | 16.7% | 29.3% | 23.7% | 8.2% | 14.2% | 8.1% |
| Santa Clara County | 10.8% | 13.7% | 14.5% | 7.3% | 28.4% | 25.4% |
| California | 16.2% | 20.7% | 20.8% | 8.0% | 21.3% | 12.9% |

SECTION 2: PERFORMANCE & COMPLETIONS

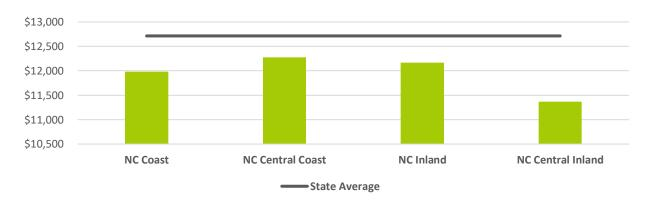
Students in all subregions across North
County scored above the state averages
both in Math and English Language Arts
proficiency. Furthermore, North County
proficiency averages tend to be higher than
many neighboring counties. Meanwhile,
North County continues to observe a rapid
increase in STEM graduation from California
State University San Marcos and its two
community colleges.

WHY DOES THIS MATTER?

Statewide test scores indicate that higher rates of students in North County are at least proficient in the critical subjects of Math and English Language Arts.

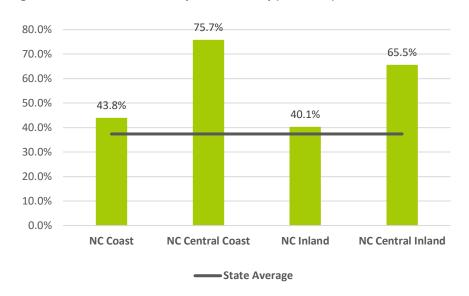
Additionally, North County's growing number of graduates in STEM programs suggest that increasing numbers of students have foundational skills that will better prepare them for the jobs of the future.

Figure 39. Average Spending per Student (2017-2018)



³⁶ U.S. Census Bureau, 2014–2018 American Community Survey 5-Year Estimates.

Figure 40. CAASPP Math Proficiency in North County (2018-2019)³⁷

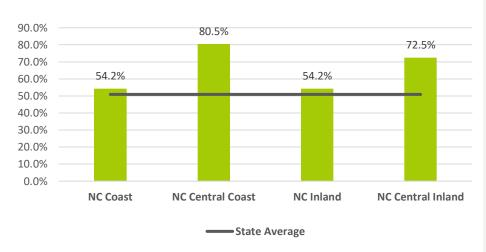


All North County subregions surpassed the statewide average of Math proficiency scores, and North County scores exceeded those of comparison regions except for Santa Clara County.

Table 8. CAASPP Math Proficiency Comparison (2018-2019)³⁸

| Riverside | California | Los Angeles | San Diego | Orange | All North | Santa Clara |
|-----------|------------|-------------|-----------|--------|-----------|-------------|
| County | | County | County | County | County | County |
| 34.10% | 37.40% | 39.10% | 45.00% | 50.40% | 52.70% | 56.60% |

Figure 41. CAASPP English Language Arts Proficiency in North County (2018-2019)³⁹



Similar to the CAASPP Math performance, all four of the sub-regions of North County surpassed statewide scores, and, as a whole, North County was a top performing region in English Language Arts.

³⁷ CA Ed Data

³⁸ CA Ed Data

³⁹ CA Ed Data

Table 9. CAASPP English Language Arts Proficiency Comparison (2018-2019)⁴⁰

| Riverside | Los Angeles | California | San Diego | Orange | All North | Santa Clara |
|-----------|-------------|------------|-----------|--------|-----------|-------------|
| County | County | | County | County | County | County |
| 47.60% | 50.20% | 50.90% | 56.60% | 59.50% | 62.70% | 63.00% |

Vista Unified School district had among the highest dropout rates—20% of High School students within the same four-year cohort dropped out of school.

Figure 42. High School Dropout Rate (2017-2018)

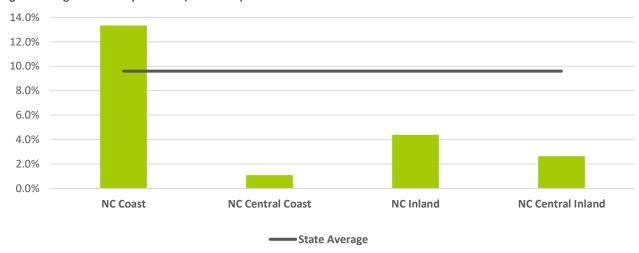
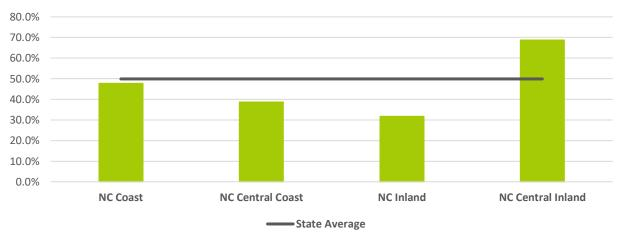


Figure 43. Meeting UC/CSU Requirements (2017-2018)



⁴⁰ CA Ed Data

_

In the 2018-2019 school year, California State University San Marcos accounted for 36% of STEM degrees in North County. Palomar College and MiraCosta College each accounted for 24% and 21% of STEM degrees.

250.0% 200.0% 195.8% 150.0% 100.0% 61.9% 50.0% 56.5% 0.0% 2009 2010 2011 2012 2013 2014 2018 2015 2016 2017 -All North County ——San Diego County ——California ——U.S.

Figure 44. STEM Annual Degree Completions in North County (2009-2018)⁴¹

Table 10. STEM Annual Degree Completions (2009-2018)

| | Completions (2018) | 2009-2018 Growth |
|------------------|--------------------|------------------|
| All North County | 1,127 | 195.8% |
| San Diego County | 11,624 | 75.1% |
| California | 99,688 | 61.9% |
| U.S. | 841,728 | 56.5% |

55

⁴¹ Emsi 2019.1 2019.1 QCEW and Non-QCEW

SECTION 3: DISADVANTAGED POPULATIONS

North County generally has lower levels of disadvantaged student populations - including those affected by homelessness, those who are learning English, and those who receive free or reduced-price meals – than the state averages. North County Inland is the only subregion that exceeds a state average on a Disadvantaged Populations metric, with 20.7% of students considered English language learners.

WHY DOES THIS MATTER?

Knowing the number and location of students with disadvantages is the first step in providing additional support and services to give students their best chance at success.

Overall, North County has a lower percentage of homeless students than the state average, though North County Coast remains slightly above the state average.

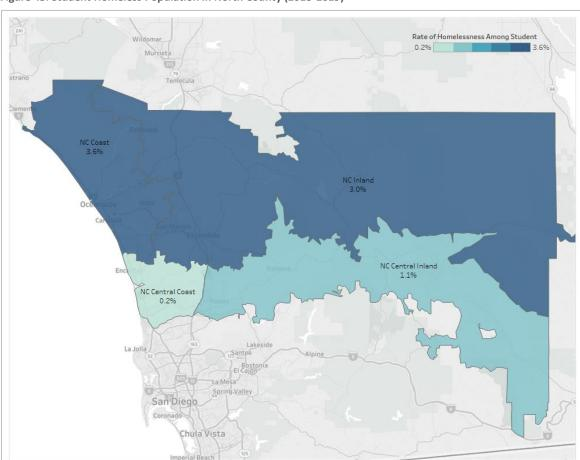


Figure 45. Student Homeless Population in North County (2018-2019)⁴²

⁴² CA Ed Data

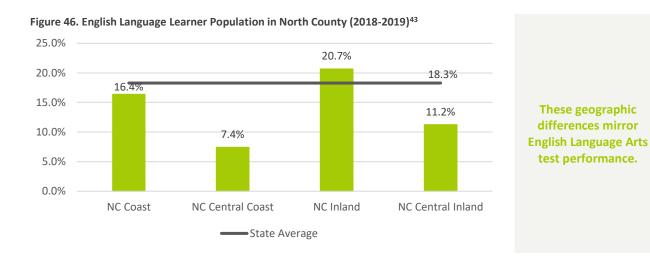
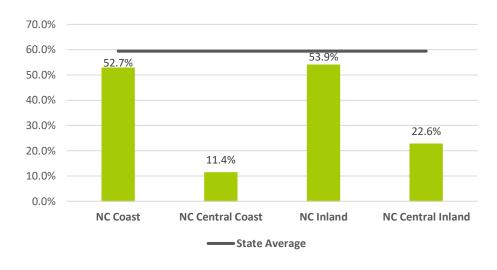


Table 11. English Language Learner Population Comparison (2018-2019)⁴⁴

| All North | California | Riverside | Los Angeles | San Diego | Santa Clara | Orange |
|-----------|------------|-----------|-------------|-----------|-------------|--------|
| County | | County | County | County | County | County |
| 15.5% | 18.3% | 18.4% | 18.8% | 19.9% | 21.9% | 22.1% |

Figure 47. Students Who Receive Free or Reduced-Price Meals in North County (2018-2019)⁴⁵



These geographic differences are similar to those reflected in the differences in household median income.

⁴³ CA Ed Data

⁴⁴ CA Ed Data

⁴⁵ CA Ed Data

Table 12. Students Who Receive Free or Reduced-Price Meals Comparison (2018-2019)⁴⁶

| Santa Clara | All North | Orange | San Diego | California | Riverside | Los Angeles |
|-------------|-----------|--------|-----------|------------|-----------|-------------|
| County | County | County | County | | County | County |
| 35.9% | 40.8% | 48.8% | 50.7% | 59.4% | 64.9% | 68.6% |

⁴⁶ CA Ed Data



Place

Anyone who has lived, worked, or even visited North County knows it is special. But it is not without its challenges. High demand for North County's quality of life translates to higher housing costs, growing rental rates for commercial space, and crowded roads. The Place Indicators evaluate the changes in these areas in order to develop an understanding of how these factors change and impact quality of life.

Tracking and evaluating these Place Indicators is vital, as many of these aspects have far-reaching effects that flow beyond simply paying more for rent or putting

WHAT ARE WE MEASURING & WHY DOES IT MATTER?

The North County Place Indicators provide metrics that highlight crucial aspects of quality of life. Quality of life is a primary driver of economic development, and it continues to play a crucial role in North County's success in drawing top businesses and talent. These indicators also provide a glimpse of some of North County's greatest challenges, as issues such as the cost of housing and commuting times can make the region less accessible, compound inequalities, and erode quality of life for residents, workers, and visitors to the region.

additional mileage on a vehicle. These factors often play into one another and can grow to be detrimental to a region. High housing costs make workers commute from further away, increasing traffic. If either of these factors reach a critical point, prospective employers and entrepreneurs may decide to avoid North County. Given that these factors can interact and negatively shape a region, it is critical to monitor these indicators.

SECTION 1: HOUSING

The cost of living and working in North County remains high. Median home sale prices in North County are among the highest among comparative regions, surpassed only by Santa Clara County. North County has a relatively low share of residents who rent their domiciles, but of those that do rent, nearly half (47%) spend 35% or more of their income on housing. High costs of housing can make living in a region unsustainable for some and can contribute to issues for employers such as hiring and retention, particularly of lower-wage workers.

WHY DOES THIS MATTER?

Housing is often the largest expense for households. Given North County's relatively high housing costs, it is important to track housing costs, availability, and vacancy. These metrics provide a picture of affordability and sustainability in the region, particularly for the populations that are already struggling to make ends meet.

Housing availability and relative costs also play a role in economic development. Businesses and entrepreneurs are less likely to relocate or start a business in an area where the costs of housing require substantial salary increases to maintain standards of living. Additionally, high housing costs can impact talent, as workers may choose one job over another if one has substantially lower housing costs, provided all other aspects are constant. Given the role that housing can play in economic development, these Indicators are key for North County.

North County's Central Coast median house sale price is the higher than all localities included in this report, with exception of Santa Clara County.

Table 13. Housing Comparison (2018)⁴⁷

| | Median House Sale Price (2019) ⁴⁸ | Homeowner Vacancy | Rental Vacancy | Renter-Occupied Housing Units (% of Occupied Units) |
|-------------------|---|----------------------|----------------|---|
| All North County | \$733,577 | 1.0% | 3.2% | 36.1% |
| NC Coast | \$645,257 | 1.1% | 3.2% | 41.0% |
| NC Central Coast | \$1,115,452 | 1.0% | 2.7% | 31.7% |
| NC Inland | \$567,919 | 1.2% | 3.7% | 37.0% |
| NC Central Inland | \$618,923 | 0.5% | 3.0% | 28.3% |

⁴⁷ U.S. Census Bureau, 2014–2018 American Community Survey 5-Year Estimates and JobsEQ.

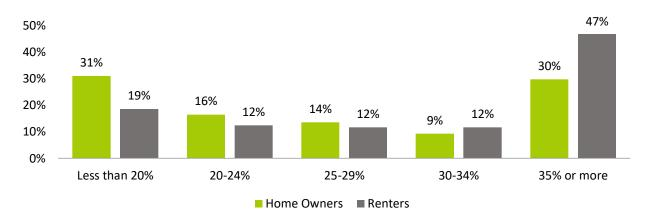
⁴⁸ Zillow Research, 2019 annual average.

Table 14. Regional Housing Comparison (2017)⁴⁹

| | Median House Sale Price ⁵⁰ | Homeowner Vacancy | Rental Vacancy | Renter-Occupied Housing Units (% of Occupied Units) |
|--------------------|--|----------------------|----------------|---|
| All North County | \$733,577 | 1.1% | 3.2% | 38.8% |
| San Diego County | \$588,741 | 1.1% | 3.6% | 46.9% |
| Los Angeles County | \$630,739 | 1.0% | 3.2% | 54.2% |
| Orange County | \$727,554 | 0.9% | 3.2% | 42.6% |
| Riverside County | \$388,787 | 1.9% | 5.3% | 34.2% |
| Santa Clara County | \$1,174,458 | 0.4% | 3.5% | 43.3% |
| California | \$549,671 | 1.2% | 3.5% | 45.4% |
| United States | \$240,224 | 1.7% | 6.0% | 36.2% |

The poverty rate is an incomplete measure of economic distress as it is largely based on the cost of food and does not account for regional differences in housing costs and services such as childcare. These figures highlight that many renters—and even a number of homeowners—spend a large portion of their income on housing.

Figure 48. North County Housing Costs as a Percentage of Household Income (2018)⁵¹



⁴⁹ U.S. Census Bureau, 2014–2018 American Community Survey 5-Year Estimates and JobsEQ.

⁵⁰ Zillow Research, 2019 Annual Average.

⁵¹ U.S. Census Bureau, 2014–2018 American Community Survey 5-Year Estimates.

North County Coast and North County Central Inland host the highest proportion of renters spending 35% or more of their household income on rent at 50% and 52% of renters respectively.

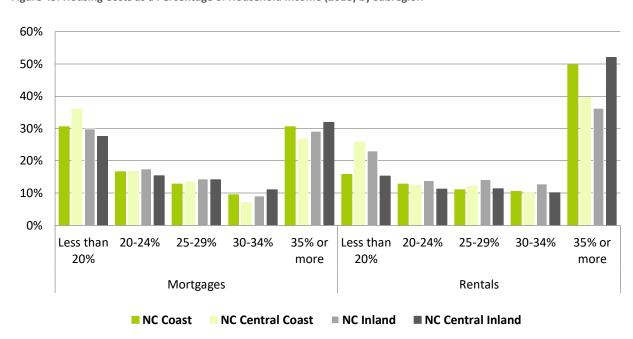


Figure 49. Housing Costs as a Percentage of Household Income (2018) by subregion⁵²

A visual comparison suggests there is a correlation between areas with higher poverty and high percentages of renters spending 35% or more on housing.

_

⁵² U.S. Census Bureau, 2014–2018 American Community Survey 5-Year Estimates.

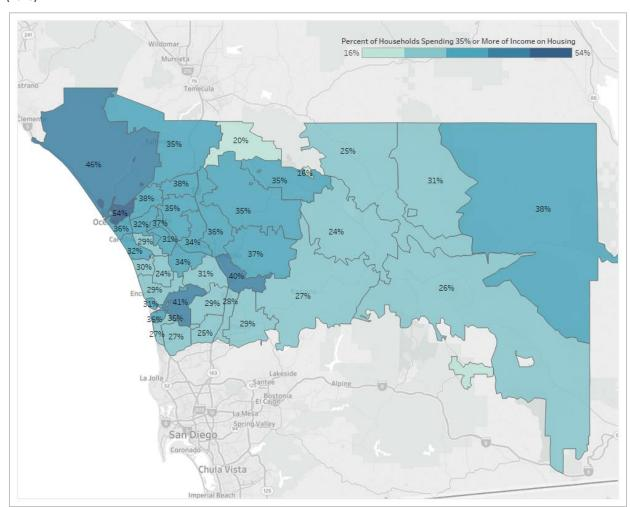


Figure 50. Proportion of Population in North County that Spends 35% or More of Household Income on Housing by Zip Code (2018). 53

Homeownership rates vary notably across racial and ethnic lines; Asian residents are about twice as likely to be homeowners as African American residents in North County.

⁵³ U.S. Census Bureau, 2014–2018 American Community Survey 5-Year Estimates.

80% 70% 63% 70% 62% 60% 46% 50% 41% 36% 40% 30% 20% 10% 0% **Total** White **Black or African** Asian **Hispanic or Latino** Other Race

American

Figure 51. Homeownership Rates by Race and Ethnicity (2018)

SECTION 2: TRANSPORTATION

Commute times in North County Inland have declined over the past five years, giving North County an average commute time equal to or lower than the surrounding areas and the state average. In fact, all sub-regions of North County now have lower commute times than the state average. North County residents' choice of commuting methods have also changed. Carpooling declined by 21% between 2013 and 2018, while walking and ridesharing have increased in popularity over the time period. Additionally, the number of North County residents that work from home increased 16% between 2013-2018.

WHY DOES THIS MATTER?

Commute times can play a pivotal role in economic development, as businesses and talent may be hesitant to expand or relocation in a region that is not easily accessible for the workforce.

Residents in North County Inland and North County Central Inland had the largest average commute times in the county, at 28 minutes each.

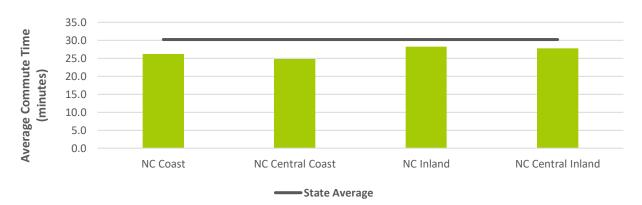


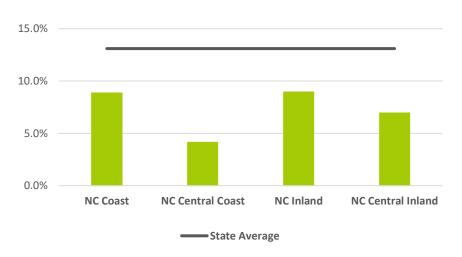
Figure 52. Mean Commute Time in North County (2018) 54

⁵⁴ U.S. Census Bureau, 2014–2018 American Community Survey 5-Year Estimates.

Table 15. Mean Travel Time to Work in Minutes (2018)⁵⁵

| All North | San Diego | United | Orange | Santa Clara | California | Los Angeles | Riverside |
|-----------|-----------|--------|--------|-------------|------------|-------------|-----------|
| County | County | States | County | County | | County | County |
| 26.6 | 26.6 | 27.1 | 28.3 | 29.6 | 30.2 | 32.3 | 33.6 |

Figure 53. Long Commuters (60 or minutes or more) (2018)⁵⁶



All subregions of North County have a lower percentage of "long commuters" than the state average.

Likely a result of the increased prevalence of ridesharing, North County commuters taking a taxicab, motorcycle, or rideshare to work increased 69% from 2013 to 2018.

⁵⁵ U.S. Census Bureau, 2014–2018 American Community Survey 5-Year Estimates.

⁵⁶ U.S. Census Bureau, 2014–2018 American Community Survey 5-Year Estimates.

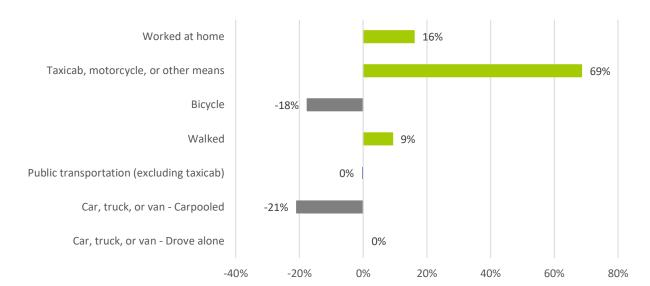


Figure 54. Change in Means of Commute Transportation in North County (2013-2018)⁵⁷

SECTION 3: COMMERCIAL REAL ESTATE

Office inventory in North County continued to increase in 2019, while the average rental rate per square foot remained relatively flat. North County Central Coast continues to have notably higher office rental rates than the rest of North County, while the other three sub-regions' rental rates have converged around the \$2.30 - \$2.45 dollar per square foot range. Office rental rates in North County Coast actually declined between 2018 and 2019.

WHY DOES THIS MATTER?

Commercial real estate metrics, such as average rent and changes in inventory serve as a signal that demonstrates the relative supply and demand for commercial space in an area. North County's steadily increasing rental rates paired with increasing inventory levels suggest that commercial real estate in North County is in growing demand—particularly in North County Central Coast.

Office inventory in North County has increased by 17% between 2010 and 2019, while housing prices in North County have consistently trended upwards over the same nine-year timeframe. One exception is North County Central Coast, where the average office rent per square foot increased by 40% between 2010 and 2019.

⁵⁷ U.S. Census Bureau, 2014–2018 American Community Survey 5-Year Estimates.



Figure 55. Average Office Rent & Change in Inventory in North County (2010-2019)⁵⁸

By far the most expensive market is in the Carmel Valley area in the North County Central Coast. This area has office rents that are almost double that of North County Coast and Central Inland. This reflects the robust demand from office users for space that is both proximate to the northern neighborhoods of the City of San Diego as well as other areas of North County.

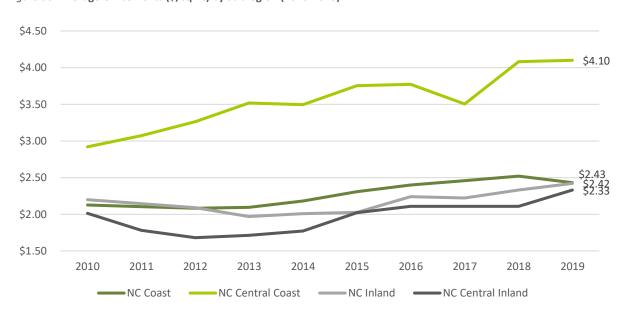


Figure 56. Average Office Rents (\$/sq. ft) by Subregion (2010-2019)⁵⁹

⁵⁸ Cushman & Wakefield Market Research, Voit Real Estate Services, and Lee Associates (Q4 2019).

⁵⁹ Cushman & Wakefield Market Research, Voit Real Estate Services, and Lee Associates (Q4 2019).

SECTION 4: WATER

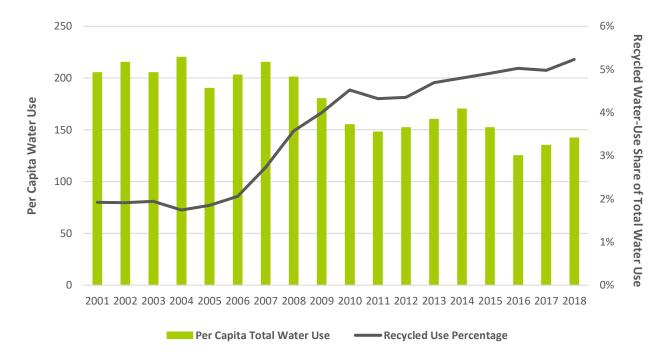
Water is essential to life in North County and the region's history of drought is cause for greater attention to water usage and recycling. Since 2001, water usage per capita in San Diego County declined by more than a quarter. During this time, the share of recycled water usage more than doubled. These factors suggest that San Diego County has made substantial steps in the right direction towards sustainable water usage.

WHY DOES THIS MATTER?

In a climate like North County, water usage and recycling are particularly vital to the region's long-term health and way of life. Given the pivotal role that water plays in industry, recreation, and everyday life, it is the last, but certainly not the least important, indicator.

After years of progress in reducing per capita water use, rates began to climb in 2017 and 2018.

Figure 46. San Diego County Water and Recycled Water Use Per Capita⁶⁰



68

⁶⁰ San Diego County Water Authority

Appendix A:

Research Methodology

Data compiled for this report were drawn from secondary data sources.

SECONDARY RESEARCH

Complete employment, gross regional product, population, and educational completion statistics datasets for San Diego North County were defined by zip code, census tracts, or classification of instructional programs (CIP) codes.

For this study, industry clusters were defined using the North American Industry Classification System (NAICS) codes.

Complete employment data was compiled from EMSI 2020 q.1 Class of Worker dataset for the zip code defined North County. The EMSI dataset includes state and federal level data sources and include QCEW and non-QCEW workers.

EMSI estimates are partial projections based on the Quarterly Census of Employment and Wages (QCEW) and Current Employment Statistics (CES) provided by the Bureau of Labor Statistics (BLS).

Complete employment datasets were also called directly from the Economic Development Department (EDD) and Bureau of Labor Statistics (BLS).

Population statistics were compiled from the U.S. Census Bureau's American Community Survey (ACS) 2018 5-year estimates for the census tract or zip code defined North County.

Patent data was compiled using the United States Patent and Trademark Office.

Appendix B:

North County Cities and Zip Codes

NORTH COUNTY COAST REGION

| CITY | ZIP CODES |
|----------------|---|
| Carlsbad | 92008, 92009, 92010, 92011 |
| Oceanside | 92049, 92051, 92052, 92054, 92056, 92057, 92058 |
| Camp Pendleton | 92055 |
| Vista | 92081, 92083, 92084, 92085 |

NORTH COUNTY CENTRAL COAST REGION

| ZIP CODES |
|---------------------|
| 92007 |
| 92014 |
| 92024 |
| 92075 |
| 92127, 92129, 92130 |
| 92067, 92091 |
| |

NORTH COUNTY CENTRAL INLAND REGION

| CITY | ZIP CODES |
|-----------|-----------|
| Julian | 92036 |
| Poway | 92064 |
| Ramona | 92065 |
| San Diego | 92128 |

NORTH COUNTY INLAND REGION

| CITY | ZIP CODES |
|------------------|---|
| Mount Laguna | 91948 |
| Bonsall | 92003 |
| Borrego Springs | 92004 |
| Escondido | 92025, 92026, 92027, 92029, 92030, 92033, 92046 |
| Fallbrook | 92028, 92088 |
| Pala | 92059 |
| Palomar Mountain | 92060 |
| Pauma Valley | 92061 |
| Ranchita | 92066 |
| San Luis Rey | 92068 |
| San Marcos | 92069, 92078, 92079, 92096 |
| Santa Ysabel | 92070 |
| Valley Center | 92082 |
| Warner Springs | 92086 |

Appendix C: Industry Cluster Definitions

INFORMATION AND COMMUNICATIONS TECHNOLOGY (ICT)

| NAICS CODE | DESCRIPTION |
|------------|---|
| 334111 | Electronic Computer Manufacturing |
| 334112 | Computer Storage Device Manufacturing |
| 334118 | Computer Terminal and Other Computer Peripheral Equipment Manufacturing |
| 334210 | Telephone Apparatus Manufacturing |
| 334220 | Radio and Television Broadcasting and Wireless Communications Equipment Manufacturing |
| 334290 | Other Communications Equipment Manufacturing |
| 334310 | Audio and Video Equipment Manufacturing |
| 334412 | Bare Printed Circuit Board Manufacturing |
| 334413 | Semiconductor and Related Device Manufacturing |
| 334416 | Capacitor, Resistor, Coil, Transformer, and Other Inductor Manufacturing |
| 334417 | Electronic Connector Manufacturing |
| 334418 | Printed Circuit Assembly (Electronic Assembly) Manufacturing |
| 334419 | Other Electronic Component Manufacturing |
| 334613 | Blank Magnetic and Optical Recording Media Manufacturing |
| 334614 | Software and Other Prerecorded Compact Disc, Tape, and Record Reproducing |
| 511210 | Software Publishers |
| 517311 | Wired Telecommunications Carriers |
| 517312 | Wireless Telecommunications Carriers (except Satellite) |
| 517410 | Satellite Telecommunications |
| 517911 | Telecommunications Resellers |
| 517919 | All Other Telecommunications |
| 518210 | Data Processing, Hosting, and Related Services |

| 519110 | News Syndicates |
|--------|---|
| 519120 | Libraries and Archives |
| 519130 | Internet Publishing and Broadcasting and Web Search Portals |
| 519190 | All Other Information Services |
| 541511 | Custom Computer Programming Services |
| 541512 | Computer Systems Design Services |
| 541513 | Computer Facilities Management Services |
| 541519 | Other Computer Related Services |
| | |

DEFENSE, AEROSPACE, AND TRANSPORTATION MANUFACTURING (DATM)

| NAICS CODE | DESCRIPTION |
|------------|--|
| 325920 | Explosives Manufacturing |
| 332992 | Small Arms Ammunition Manufacturing |
| 332993 | Ammunition (except Small Arms) Manufacturing |
| 332994 | Small Arms, Ordnance, and Ordnance Accessories Manufacturing |
| 334511 | Search, Detection, Navigation, Guidance, Aeronautical, and Nautical System and Instrument Manufacturing |
| 334519 | Other Measuring and Controlling Device Manufacturing |
| 336111 | Automobile Manufacturing |
| 336112 | Light Truck and Utility Vehicle Manufacturing |
| 336120 | Heavy Duty Truck Manufacturing |
| 336211 | Motor Vehicle Body Manufacturing |
| 336212 | Truck Trailer Manufacturing |
| 336213 | Motor Home Manufacturing |
| 336214 | Travel Trailer and Camper Manufacturing |
| 336310 | Motor Vehicle Gasoline Engine and Engine Parts Manufacturing |
| 336320 | Motor Vehicle Electrical and Electronic Equipment Manufacturing |
| 336330 | Motor Vehicle Steering and Suspension Components (except Spring) Manufacturing |

| 336340 | Motor Vehicle Brake System Manufacturing |
|--|--|
| 336350 | Motor Vehicle Transmission and Power Train Parts Manufacturing |
| 336360 | Motor Vehicle Seating and Interior Trim Manufacturing |
| 336370 | Motor Vehicle Metal Stamping |
| 336390 | Other Motor Vehicle Parts Manufacturing |
| 336411 | Aircraft Manufacturing |
| 336412 | Aircraft Engine and Engine Parts Manufacturing |
| 336413 | Other Aircraft Parts and Auxiliary Equipment Manufacturing |
| 336414 | Guided Missile and Space Vehicle Manufacturing |
| 336415 | Guided Missile and Space Vehicle Propulsion Unit and Propulsion Unit Parts Manufacturing |
| 336419 | Other Guided Missile and Space Vehicle Parts and Auxiliary Equipment Manufacturing |
| | |
| 336510 | Railroad Rolling Stock Manufacturing |
| 336510 | Railroad Rolling Stock Manufacturing Ship Building and Repairing |
| | |
| 336611 | Ship Building and Repairing |
| 336611 336612 | Ship Building and Repairing Boat Building |
| 336611 336612 336991 | Ship Building and Repairing Boat Building Motorcycle, Bicycle, and Parts Manufacturing |
| 336611 336612 336991 336992 | Ship Building and Repairing Boat Building Motorcycle, Bicycle, and Parts Manufacturing Military Armored Vehicle, Tank, and Tank Component Manufacturing |
| 336611 336612 336991 336992 336999 | Ship Building and Repairing Boat Building Motorcycle, Bicycle, and Parts Manufacturing Military Armored Vehicle, Tank, and Tank Component Manufacturing All Other Transportation Equipment Manufacturing |
| 336611 336612 336991 336992 336999 423110 | Ship Building and Repairing Boat Building Motorcycle, Bicycle, and Parts Manufacturing Military Armored Vehicle, Tank, and Tank Component Manufacturing All Other Transportation Equipment Manufacturing Automobile and Other Motor Vehicle Merchant Wholesalers |
| 336611 336612 336991 336992 336999 423110 423120 | Ship Building and Repairing Boat Building Motorcycle, Bicycle, and Parts Manufacturing Military Armored Vehicle, Tank, and Tank Component Manufacturing All Other Transportation Equipment Manufacturing Automobile and Other Motor Vehicle Merchant Wholesalers Motor Vehicle Supplies and New Parts Merchant Wholesalers |
| 336611 336612 336991 336992 336999 423110 423120 423130 | Ship Building and Repairing Boat Building Motorcycle, Bicycle, and Parts Manufacturing Military Armored Vehicle, Tank, and Tank Component Manufacturing All Other Transportation Equipment Manufacturing Automobile and Other Motor Vehicle Merchant Wholesalers Motor Vehicle Supplies and New Parts Merchant Wholesalers Tire and Tube Merchant Wholesalers |

BIOTECHNOLOGY AND BIOMEDICAL DESIGN (B&BD)

| NAICS CODE | DESCRIPTION |
|------------|--|
| 325120 | Industrial Gas Manufacturing |
| 325193 | Ethyl Alcohol Manufacturing |
| 325194 | Cyclic Crude, Intermediate, and Gum and Wood Chemical Manufacturing |
| 325199 | All Other Basic Organic Chemical Manufacturing |
| 325311 | Nitrogenous Fertilizer Manufacturing |
| 325312 | Phosphatic Fertilizer Manufacturing |
| 325314 | Fertilizer (Mixing Only) Manufacturing |
| 325320 | Pesticide and Other Agricultural Chemical Manufacturing |
| 325411 | Medicinal and Botanical Manufacturing |
| 325412 | Pharmaceutical Preparation Manufacturing |
| 325413 | In-Vitro Diagnostic Substance Manufacturing |
| 325414 | Biological Product (except Diagnostic) Manufacturing |
| 333314 | Optical Instrument and Lens Manufacturing |
| 334510 | Electromedical and Electrotherapeutic Apparatus Manufacturing |
| 334512 | Automatic Environmental Control Manufacturing for Residential, Commercial, and Appliance Use |
| 334514 | Totalizing Fluid Meter and Counting Device Manufacturing |
| 334516 | Analytical Laboratory Instrument Manufacturing |
| 334517 | Irradiation Apparatus Manufacturing |
| 339112 | Surgical and Medical Instrument Manufacturing |
| 339113 | Surgical Appliance and Supplies Manufacturing |
| 339114 | Dental Equipment and Supplies Manufacturing |
| 339115 | Ophthalmic Goods Manufacturing |
| 339116 | Dental Laboratories |
| 423450 | Medical, Dental, and Hospital Equipment and Supplies Merchant Wholesalers |
| 423460 | Ophthalmic Goods Merchant Wholesalers |
| 424210 | Drugs and Druggists' Sundries Merchant Wholesalers |

| 424910 | Farm Supplies Merchant Wholesalers |
|--------|--|
| 541380 | Testing Laboratories |
| 541713 | Research and Development in Nanotechnology |
| 541714 | Research and Development in Biotechnology (except Nanobiotechnology) |
| 621511 | Medical Laboratories |

TOURISM, RECREATION, AND HOSPITALITY

| NAICS CODE | DESCRIPTION |
|------------|--|
| 481111 | Scheduled Passenger Air Transportation |
| 481211 | Nonscheduled Chartered Passenger Air Transportation |
| 481219 | Other Nonscheduled Air Transportation |
| 483112 | Deep Sea Passenger Transportation |
| 483114 | Coastal and Great Lakes Passenger Transportation |
| 483212 | Inland Water Passenger Transportation |
| 485310 | Taxi Service |
| 485320 | Limousine Service |
| 485510 | Charter Bus Industry |
| 487110 | Scenic and Sightseeing Transportation, Land |
| 487210 | Scenic and Sightseeing Transportation, Water |
| 487990 | Scenic and Sightseeing Transportation, Other |
| 488111 | Air Traffic Control |
| 488119 | Other Airport Operations |
| 488190 | Other Support Activities for Air Transportation |
| 488210 | Support Activities for Rail Transportation |
| 532111 | Passenger Car Rental |
| 532112 | Passenger Car Leasing |
| 532120 | Truck, Utility Trailer, and RV (Recreational Vehicle) Rental and Leasing |

| 532284 | Recreational Goods Rental |
|--------|---|
| 561510 | Travel Agencies |
| 561520 | Tour Operators |
| 561591 | Convention and Visitors Bureaus |
| 561599 | All Other Travel Arrangement and Reservation Services |
| 561920 | Convention and Trade Show Organizers |
| 711110 | Theater Companies and Dinner Theaters |
| 711120 | Dance Companies |
| 711130 | Musical Groups and Artists |
| 711190 | Other Performing Arts Companies |
| 711211 | Sports Teams and Clubs |
| 711212 | Racetracks |
| 711219 | Other Spectator Sports |
| 711310 | Promoters of Performing Arts, Sports, and Similar Events with Facilities |
| 711320 | Promoters of Performing Arts, Sports, and Similar Events without Facilities |
| 711410 | Agents and Managers for Artists, Athletes, Entertainers, and Other Public Figures |
| 711510 | Independent Artists, Writers, and Performers |
| 712110 | Museums |
| 712120 | Historical Sites |
| 712130 | Zoos and Botanical Gardens |
| 712190 | Nature Parks and Other Similar Institutions |
| 713110 | Amusement and Theme Parks |
| 713120 | Amusement Arcades |
| 713210 | Casinos (except Casino Hotels) |
| 713290 | Other Gambling Industries |
| 713910 | Golf Courses and Country Clubs |
| 713920 | Skiing Facilities |
| 713930 | Marinas |

| • | |
|--------|--|
| 713940 | Fitness and Recreational Sports Centers |
| 713950 | Bowling Centers |
| 713990 | All Other Amusement and Recreation Industries |
| 721110 | Hotels (except Casino Hotels) and Motels |
| 721120 | Casino Hotels |
| 721191 | Bed-and-Breakfast Inns |
| 721199 | All Other Traveler Accommodation |
| 721211 | RV (Recreational Vehicle) Parks and Campgrounds |
| 721214 | Recreational and Vacation Camps (except Campgrounds) |
| 721310 | Rooming and Boarding Houses, Dormitories, and Workers' Camps |
| 722310 | Food Service Contractors |
| 722320 | Caterers |
| 722330 | Mobile Food Services |
| 722410 | Drinking Places (Alcoholic Beverages) |
| 722511 | Full-Service Restaurants |
| 722513 | Limited-Service Restaurants |
| 722515 | Snack and Nonalcoholic Beverage Bars |
| | |

RETAIL

| NAICS CODE | DESCRIPTION |
|------------|--|
| 425110 | Business to Business Electronic Markets |
| 425120 | Wholesale Trade Agents and Brokers |
| 441110 | New Car Dealers |
| 441120 | Used Car Dealers |
| 441210 | Recreational Vehicle Dealers |
| 441222 | Boat Dealers |
| 441228 | Motorcycle, ATV, and All Other Motor Vehicle Dealers |

| 441310 | Automotive Parts and Accessories Stores |
|--------|--|
| 441320 | Tire Dealers |
| 442110 | Furniture Stores |
| 442210 | Floor Covering Stores |
| 442291 | Window Treatment Stores |
| 442299 | All Other Home Furnishings Stores |
| 443141 | Household Appliance Stores |
| 443142 | Electronics Stores |
| 444110 | Home Centers |
| 444120 | Paint and Wallpaper Stores |
| 444130 | Hardware Stores |
| 444190 | Other Building Material Dealers |
| 444210 | Outdoor Power Equipment Stores |
| 444220 | Nursery, Garden Center, and Farm Supply Stores |
| 445110 | Supermarkets and Other Grocery (except Convenience) Stores |
| 445120 | Convenience Stores |
| 445210 | Meat Markets |
| 445220 | Fish and Seafood Markets |
| 445230 | Fruit and Vegetable Markets |
| 445291 | Baked Goods Stores |
| 445292 | Confectionery and Nut Stores |
| 445299 | All Other Specialty Food Stores |
| 445310 | Beer, Wine, and Liquor Stores |
| 446110 | Pharmacies and Drug Stores |
| 446120 | Cosmetics, Beauty Supplies, and Perfume Stores |
| 446130 | Optical Goods Stores |
| 446191 | Food (Health) Supplement Stores |
| 446199 | All Other Health and Personal Care Stores |

| 447110 Gasoline Stations with Convenience Stores 447190 Other Gasoline Stations 448110 Men's Clothing Stores 448120 Women's Clothing Stores 448130 Children's and Infants' Clothing Stores 448140 Family Clothing Stores 448150 Clothing Accessories Stores 448190 Other Clothing Stores 448210 Shoe Stores 448210 Jewelry Stores 448310 Jewelry Stores 451110 Sporting Goods Stores 451120 Hobby, Toy, and Game Stores 451130 Sewing, Needlework, and Piece Goods Stores 451140 Musical Instrument and Supplies Stores 451211 Book Stores 452210 Department Stores 452311 Warehouse Clubs and Supercenters |
|--|
| 448110 Men's Clothing Stores 448120 Women's Clothing Stores 448130 Children's and Infants' Clothing Stores 448140 Family Clothing Stores 448150 Clothing Accessories Stores 448190 Other Clothing Stores 448210 Shoe Stores 448210 Jewelry Stores 448320 Luggage and Leather Goods Stores 451110 Sporting Goods Stores 451120 Hobby, Toy, and Game Stores 451130 Sewing, Needlework, and Piece Goods Stores 451140 Musical Instrument and Supplies Stores 451211 Book Stores 451212 News Dealers and Newsstands 452210 Department Stores |
| 448120 Women's Clothing Stores 448130 Children's and Infants' Clothing Stores 448140 Family Clothing Stores 448150 Clothing Accessories Stores 448190 Other Clothing Stores 448210 Shoe Stores 448210 Jewelry Stores 448320 Luggage and Leather Goods Stores 451110 Sporting Goods Stores 451120 Hobby, Toy, and Game Stores 451130 Sewing, Needlework, and Piece Goods Stores 451140 Musical Instrument and Supplies Stores 451211 Book Stores 451212 News Dealers and Newsstands 452210 Department Stores |
| 448130 Children's and Infants' Clothing Stores 448140 Family Clothing Stores 448150 Clothing Accessories Stores 448190 Other Clothing Stores 448210 Shoe Stores 448310 Jewelry Stores 448320 Luggage and Leather Goods Stores 451110 Sporting Goods Stores 451120 Hobby, Toy, and Game Stores 451130 Sewing, Needlework, and Piece Goods Stores 451140 Musical Instrument and Supplies Stores 451211 Book Stores 451212 News Dealers and Newsstands 452210 Department Stores |
| 448140 Family Clothing Stores 448150 Clothing Accessories Stores 448190 Other Clothing Stores 448210 Shoe Stores 448210 Jewelry Stores 448320 Luggage and Leather Goods Stores 451110 Sporting Goods Stores 451120 Hobby, Toy, and Game Stores 451130 Sewing, Needlework, and Piece Goods Stores 451140 Musical Instrument and Supplies Stores 451211 Book Stores 451212 News Dealers and Newsstands 452210 Department Stores |
| 448150 Clothing Accessories Stores 448190 Other Clothing Stores 448210 Shoe Stores 448320 Luggage and Leather Goods Stores 451110 Sporting Goods Stores 451120 Hobby, Toy, and Game Stores 451130 Sewing, Needlework, and Piece Goods Stores 451140 Musical Instrument and Supplies Stores 451211 Book Stores 451212 News Dealers and Newsstands 452210 Department Stores |
| 448190 Other Clothing Stores 448210 Shoe Stores 448310 Jewelry Stores 448320 Luggage and Leather Goods Stores 451110 Sporting Goods Stores 451120 Hobby, Toy, and Game Stores 451130 Sewing, Needlework, and Piece Goods Stores 451140 Musical Instrument and Supplies Stores 451211 Book Stores 451212 News Dealers and Newsstands 452210 Department Stores |
| 448210 Shoe Stores 448310 Jewelry Stores 448320 Luggage and Leather Goods Stores 451110 Sporting Goods Stores 451120 Hobby, Toy, and Game Stores 451130 Sewing, Needlework, and Piece Goods Stores 451140 Musical Instrument and Supplies Stores 451211 Book Stores 451212 News Dealers and Newsstands 452210 Department Stores |
| 448310Jewelry Stores448320Luggage and Leather Goods Stores451110Sporting Goods Stores451120Hobby, Toy, and Game Stores451130Sewing, Needlework, and Piece Goods Stores451140Musical Instrument and Supplies Stores451211Book Stores451212News Dealers and Newsstands452210Department Stores |
| 448320 Luggage and Leather Goods Stores 451110 Sporting Goods Stores 451120 Hobby, Toy, and Game Stores 451130 Sewing, Needlework, and Piece Goods Stores 451140 Musical Instrument and Supplies Stores 451211 Book Stores 451212 News Dealers and Newsstands 452210 Department Stores |
| 451110 Sporting Goods Stores 451120 Hobby, Toy, and Game Stores 451130 Sewing, Needlework, and Piece Goods Stores 451140 Musical Instrument and Supplies Stores 451211 Book Stores 451212 News Dealers and Newsstands 452210 Department Stores |
| 451120 Hobby, Toy, and Game Stores 451130 Sewing, Needlework, and Piece Goods Stores 451140 Musical Instrument and Supplies Stores 451211 Book Stores 451212 News Dealers and Newsstands 452210 Department Stores |
| 451130 Sewing, Needlework, and Piece Goods Stores 451140 Musical Instrument and Supplies Stores 451211 Book Stores 451212 News Dealers and Newsstands 452210 Department Stores |
| 451140 Musical Instrument and Supplies Stores 451211 Book Stores 451212 News Dealers and Newsstands 452210 Department Stores |
| 451211 Book Stores 451212 News Dealers and Newsstands 452210 Department Stores |
| 451212 News Dealers and Newsstands 452210 Department Stores |
| 452210 Department Stores |
| |
| 452311 Warehouse Clubs and Supercenters |
| |
| 452319 All Other General Merchandise Stores |
| 453110 Florists |
| 453210 Office Supplies and Stationery Stores |
| 453220 Gift, Novelty, and Souvenir Stores |
| 453310 Used Merchandise Stores |
| 453910 Pet and Pet Supplies Stores |
| 453920 Art Dealers |
| 453930 Manufactured (Mobile) Home Dealers |
| 453991 Tobacco Stores |

| 453998 | All Other Miscellaneous Store Retailers (except Tobacco Stores) |
|--------|---|
| 454110 | Electronic Shopping and Mail-Order Houses |
| 454210 | Vending Machine Operators |
| 454310 | Fuel Dealers |
| 454390 | Other Direct Selling Establishments |

RETAIL

| NAICS CODE | DESCRIPTION |
|------------|--|
| 425110 | Business to Business Electronic Markets |
| 425120 | Wholesale Trade Agents and Brokers |
| 441110 | New Car Dealers |
| 441120 | Used Car Dealers |
| 441210 | Recreational Vehicle Dealers |
| 441222 | Boat Dealers |
| 441228 | Motorcycle, ATV, and All Other Motor Vehicle Dealers |
| 441310 | Automotive Parts and Accessories Stores |
| 441320 | Tire Dealers |
| 442110 | Furniture Stores |
| 442210 | Floor Covering Stores |
| 442291 | Window Treatment Stores |
| 442299 | All Other Home Furnishings Stores |
| 443141 | Household Appliance Stores |
| 443142 | Electronics Stores |
| 444110 | Home Centers |
| 444120 | Paint and Wallpaper Stores |
| 444130 | Hardware Stores |
| 444190 | Other Building Material Dealers |

| | oor Power Equipment Stores ery, Garden Center, and Farm Supply Stores |
|----------------|---|
| 444220 Nurse | rv. Gargen Center, and Farm Supply Stores |
| | |
| 445110 Super | rmarkets and Other Grocery (except Convenience) Stores |
| 445120 Conve | enience Stores |
| 445210 Meat | Markets |
| 445220 Fish a | and Seafood Markets |
| 445230 Fruit a | and Vegetable Markets |
| 445291 Baked | d Goods Stores |
| 445292 Confe | ectionery and Nut Stores |
| 445299 All Ot | her Specialty Food Stores |
| 445310 Beer, | Wine, and Liquor Stores |
| 446110 Pharn | macies and Drug Stores |
| 446120 Cosm | etics, Beauty Supplies, and Perfume Stores |
| 446130 Optica | al Goods Stores |
| 446191 Food | (Health) Supplement Stores |
| 446199 All Ot | her Health and Personal Care Stores |
| 447110 Gasol | ine Stations with Convenience Stores |
| 447190 Other | r Gasoline Stations |
| 448110 Men's | s Clothing Stores |
| 448120 Wom | en's Clothing Stores |
| 448130 Childr | ren's and Infants' Clothing Stores |
| 448140 Family | y Clothing Stores |
| 448150 Clothi | ing Accessories Stores |
| 448190 Other | r Clothing Stores |
| 448210 Shoe | Stores |
| 448310 Jewel | lry Stores |
| 448320 Lugga | age and Leather Goods Stores |
| 451110 Sporti | ing Goods Stores |

| 451120 | Hobby, Toy, and Game Stores |
|--------|---|
| 451130 | Sewing, Needlework, and Piece Goods Stores |
| 451140 | Musical Instrument and Supplies Stores |
| 451211 | Book Stores |
| 451212 | News Dealers and Newsstands |
| 452210 | Department Stores |
| 452311 | Warehouse Clubs and Supercenters |
| 452319 | All Other General Merchandise Stores |
| 453110 | Florists |
| 453210 | Office Supplies and Stationery Stores |
| 453220 | Gift, Novelty, and Souvenir Stores |
| 453310 | Used Merchandise Stores |
| 453910 | Pet and Pet Supplies Stores |
| 453920 | Art Dealers |
| 453930 | Manufactured (Mobile) Home Dealers |
| 453991 | Tobacco Stores |
| 453998 | All Other Miscellaneous Store Retailers (except Tobacco Stores) |
| 454110 | Electronic Shopping and Mail-Order Houses |
| 454210 | Vending Machine Operators |
| 454310 | Fuel Dealers |
| 454390 | Other Direct Selling Establishments |

LOGISTICS

| NAICS CODE | DESCRIPTION |
|------------|---|
| 423210 | Furniture Merchant Wholesalers |
| 423220 | Home Furnishing Merchant Wholesalers |
| 423410 | Photographic Equipment and Supplies Merchant Wholesalers |
| 423420 | Office Equipment Merchant Wholesalers |
| 423440 | Other Commercial Equipment Merchant Wholesalers |
| 423490 | Other Professional Equipment and Supplies Merchant Wholesalers |
| 423510 | Metal Service Centers and Other Metal Merchant Wholesalers |
| 423520 | Coal and Other Mineral and Ore Merchant Wholesalers |
| 423610 | Electrical Apparatus and Equipment, Wiring Supplies, and Related Equipment Merchant Wholesalers |
| 423620 | Household Appliances, Electric Housewares, and Consumer Electronics Merchant Wholesalers |
| 423690 | Other Electronic Parts and Equipment Merchant Wholesalers |
| 423830 | Industrial Machinery and Equipment Merchant Wholesalers |
| 423840 | Industrial Supplies Merchant Wholesalers |
| 423850 | Service Establishment Equipment and Supplies Merchant Wholesalers |
| 423910 | Sporting and Recreational Goods and Supplies Merchant Wholesalers |
| 423920 | Toy and Hobby Goods and Supplies Merchant Wholesalers |
| 423930 | Recyclable Material Merchant Wholesalers |
| 423940 | Jewelry, Watch, Precious Stone, and Precious Metal Merchant Wholesalers |
| 423990 | Other Miscellaneous Durable Goods Merchant Wholesalers |
| 424110 | Printing and Writing Paper Merchant Wholesalers |
| 424120 | Stationery and Office Supplies Merchant Wholesalers |
| 424130 | Industrial and Personal Service Paper Merchant Wholesalers |
| 424310 | Piece Goods, Notions, and Other Dry Goods Merchant Wholesalers |
| 424320 | Men's and Boys' Clothing and Furnishings Merchant Wholesalers |
| 424330 | Women's, Children's, and Infants' Clothing and Accessories Merchant Wholesalers |
| 424340 | Footwear Merchant Wholesalers |

| 424410 | General Line Grocery Merchant Wholesalers |
|--------|--|
| 424420 | Packaged Frozen Food Merchant Wholesalers |
| 424430 | Dairy Product (except Dried or Canned) Merchant Wholesalers |
| 424440 | Poultry and Poultry Product Merchant Wholesalers |
| 424450 | Confectionery Merchant Wholesalers |
| 424460 | Fish and Seafood Merchant Wholesalers |
| 424470 | Meat and Meat Product Merchant Wholesalers |
| 424480 | Fresh Fruit and Vegetable Merchant Wholesalers |
| 424490 | Other Grocery and Related Products Merchant Wholesalers |
| 424510 | Grain and Field Bean Merchant Wholesalers |
| 424520 | Livestock Merchant Wholesalers |
| 424590 | Other Farm Product Raw Material Merchant Wholesalers |
| 424610 | Plastics Materials and Basic Forms and Shapes Merchant Wholesalers |
| 424690 | Other Chemical and Allied Products Merchant Wholesalers |
| 424710 | Petroleum Bulk Stations and Terminals |
| 424720 | Petroleum and Petroleum Products Merchant Wholesalers (except Bulk Stations and Terminals) |
| 424920 | Book, Periodical, and Newspaper Merchant Wholesalers |
| 424930 | Flower, Nursery Stock, and Florists' Supplies Merchant Wholesalers |
| 424940 | Tobacco and Tobacco Product Merchant Wholesalers |
| 424950 | Paint, Varnish, and Supplies Merchant Wholesalers |
| 424990 | Other Miscellaneous Nondurable Goods Merchant Wholesalers |
| 481112 | Scheduled Freight Air Transportation |
| 481212 | Nonscheduled Chartered Freight Air Transportation |
| 482110 | Rail transportation |
| 483111 | Deep Sea Freight Transportation |
| 483113 | Coastal and Great Lakes Freight Transportation |
| 483211 | Inland Water Freight Transportation |
| 484110 | General Freight Trucking, Local |
| | |

| 484121 | General Freight Trucking, Long-Distance, Truckload |
|--------|---|
| 484122 | General Freight Trucking, Long-Distance, Less Than Truckload |
| 484210 | Used Household and Office Goods Moving |
| 484220 | Specialized Freight (except Used Goods) Trucking, Local |
| 484230 | Specialized Freight (except Used Goods) Trucking, Long-Distance |
| 488310 | Port and Harbor Operations |
| 488320 | Marine Cargo Handling |
| 488330 | Navigational Services to Shipping |
| 488390 | Other Support Activities for Water Transportation |
| 488510 | Freight Transportation Arrangement |
| 488991 | Packing and Crating |
| 488999 | All Other Support Activities for Transportation |
| 492110 | Couriers and Express Delivery Services |
| 492210 | Local Messengers and Local Delivery |
| 493110 | General Warehousing and Storage |
| 493120 | Refrigerated Warehousing and Storage |
| 493130 | Farm Product Warehousing and Storage |
| 493190 | Other Warehousing and Storage |
| | |

HEALTHCARE

| NAICS CODE | DESCRIPTION |
|------------|--|
| 621111 | Offices of Physicians (except Mental Health Specialists) |
| 621112 | Offices of Physicians, Mental Health Specialists |
| 621210 | Offices of Dentists |
| 621310 | Offices of Chiropractors |
| 621320 | Offices of Optometrists |
| 621330 | Offices of Mental Health Practitioners (except Physicians) |

| 621340 Offices of Physical, Occupational and Speech Therapists, and Audiologists 621391 Offices of Podiatrists 621399 Offices of All Other Miscellaneous Health Practitioners 621410 Family Planning Centers 621420 Outpatient Mental Health and Substance Abuse Centers 621491 HMO Medical Centers 621492 Kidney Dialysis Centers 621493 Freestanding Ambulatory Surgical and Emergency Centers 621498 All Other Outpatient Care Centers 621512 Diagnostic Imaging Centers 621512 Diagnostic Imaging Centers 621610 Home Health Care Services 621910 Ambulance Services 621991 Blood and Organ Banks 621999 All Other Miscellaneous Ambulatory Health Care Services 622110 General Medical and Surgical Hospitals 622210 Psychiatric and Substance Abuse Hospitals 622310 Specialty (except Psychiatric and Substance Abuse) Hospitals 623110 Nursing Care Facilities (Skilled Nursing Facilities) 623210 Residential Intellectual and Developmental Disability Facilities 623220 Residential Mental Health and Substance Abuse Facilities 623311 Continuing Care Retirement Communities 623312 Assisted Living Facilities for the Elderly 623990 Other Residential Care Facilities 624110 Child and Youth Services 624120 Services for the Elderly and Persons with Disabilities 624210 Community Food Services 624210 Community Food Services 624221 Temporary Shelters | | |
|--|--------|---|
| 6213199 Offices of All Other Miscellaneous Health Practitioners 621410 Family Planning Centers 621420 Outpatient Mental Health and Substance Abuse Centers 621491 HMO Medical Centers 621492 Kidney Dialysis Centers 621493 Freestanding Ambulatory Surgical and Emergency Centers 621498 All Other Outpatient Care Centers 621498 All Other Outpatient Care Centers 621512 Diagnostic Imaging Centers 621610 Home Health Care Services 621910 Ambulance Services 621991 Blood and Organ Banks 621999 All Other Miscellaneous Ambulatory Health Care Services 622110 General Medical and Surgical Hospitals 622210 Psychiatric and Substance Abuse Hospitals 622210 Psychiatric and Substance Abuse Hospitals 622310 Specialty (except Psychiatric and Substance Abuse) Hospitals 623110 Nursing Care Facilities (Skilled Nursing Facilities) 623220 Residential Intellectual and Developmental Disability Facilities 623220 Residential Mental Health and Substance Abuse Facilities 623311 Continuing Care Retirement Communities 623312 Assisted Living Facilities for the Elderly 623990 Other Residential Care Facilities 624110 Child and Youth Services 624120 Services for the Elderly and Persons with Disabilities 624110 Child and Youth Services 624210 Community Food Services | 621340 | Offices of Physical, Occupational and Speech Therapists, and Audiologists |
| 621410 Family Planning Centers 621420 Outpatient Mental Health and Substance Abuse Centers 621491 HMO Medical Centers 621492 Kidney Dialysis Centers 621493 Freestanding Ambulatory Surgical and Emergency Centers 621498 All Other Outpatient Care Centers 621498 All Other Outpatient Care Centers 621512 Diagnostic Imaging Centers 621610 Home Health Care Services 621910 Ambulance Services 621910 Ambulance Services 621991 Blood and Organ Banks 621999 All Other Miscellaneous Ambulatory Health Care Services 622110 General Medical and Surgical Hospitals 622210 Psychiatric and Substance Abuse Hospitals 622210 Psychiatric and Substance Abuse Hospitals 62310 Specialty (except Psychiatric and Substance Abuse) Hospitals 62310 Residential Intellectual and Developmental Disability Facilities 623220 Residential Mental Health and Substance Abuse Facilities 623311 Continuing Care Retirement Communities 623312 Assisted Living Facilities for the Elderly 623990 Other Residential Care Facilities 624120 Services for the Elderly and Persons with Disabilities 62410 Child and Youth Services 624210 Community Food Services | 621391 | Offices of Podiatrists |
| 621420 Outpatient Mental Health and Substance Abuse Centers 621491 HMO Medical Centers 621492 Kidney Dialysis Centers 621493 Freestanding Ambulatory Surgical and Emergency Centers 621498 All Other Outpatient Care Centers 621512 Diagnostic Imaging Centers 621610 Home Health Care Services 621910 Ambulance Services 621910 Ambulance Services 621991 Blood and Organ Banks 621999 All Other Miscellaneous Ambulatory Health Care Services 622110 General Medical and Surgical Hospitals 622210 Psychiatric and Substance Abuse Hospitals 622210 Specialty (except Psychiatric and Substance Abuse) Hospitals 623110 Nursing Care Facilities (Skilled Nursing Facilities) 623210 Residential Intellectual and Developmental Disability Facilities 623220 Residential Mental Health and Substance Abuse Facilities 623311 Continuing Care Retirement Communities 623312 Assisted Living Facilities for the Elderly 623990 Other Residential Care Facilities 62410 Child and Youth Services 62410 Services for the Elderly and Persons with Disabilities 62410 Other Individual and Family Services 624210 Community Food Services | 621399 | Offices of All Other Miscellaneous Health Practitioners |
| 621491 HMO Medical Centers 621492 Kidney Dialysis Centers 621493 Freestanding Ambulatory Surgical and Emergency Centers 621498 All Other Outpatient Care Centers 621512 Diagnostic Imaging Centers 621610 Home Health Care Services 621910 Ambulance Services 621991 Blood and Organ Banks 621999 All Other Miscellaneous Ambulatory Health Care Services 622110 General Medical and Surgical Hospitals 622210 Psychiatric and Substance Abuse Hospitals 622310 Specialty (except Psychiatric and Substance Abuse) Hospitals 623110 Nursing Care Facilities (Skilled Nursing Facilities) 623210 Residential Intellectual and Developmental Disability Facilities 623220 Residential Mental Health and Substance Abuse Facilities 623311 Continuing Care Retirement Communities 623312 Assisted Living Facilities for the Elderly 623990 Other Residential Care Facilities 624120 Services for the Elderly and Persons with Disabilities 62410 Other Individual and Family Services 624210 Community Food Services | 621410 | Family Planning Centers |
| 621492 Kidney Dialysis Centers 621493 Freestanding Ambulatory Surgical and Emergency Centers 621498 All Other Outpatient Care Centers 621512 Diagnostic Imaging Centers 621610 Home Health Care Services 621910 Ambulance Services 621991 Blood and Organ Banks 621999 All Other Miscellaneous Ambulatory Health Care Services 622110 General Medical and Surgical Hospitals 622210 Psychiatric and Substance Abuse Hospitals 622310 Specialty (except Psychiatric and Substance Abuse) Hospitals 623110 Nursing Care Facilities (Skilled Nursing Facilities) 623210 Residential Intellectual and Developmental Disability Facilities 623220 Residential Mental Health and Substance Abuse Facilities 623311 Continuing Care Retirement Communities 623312 Assisted Living Facilities for the Elderly 623990 Other Residential Care Facilities 624110 Child and Youth Services 624120 Services for the Elderly and Persons with Disabilities 624190 Other Individual and Family Services 624210 Community Food Services | 621420 | Outpatient Mental Health and Substance Abuse Centers |
| Freestanding Ambulatory Surgical and Emergency Centers 621498 All Other Outpatient Care Centers 621512 Diagnostic Imaging Centers 621610 Home Health Care Services 621910 Ambulance Services 621991 Blood and Organ Banks 621999 All Other Miscellaneous Ambulatory Health Care Services 622110 General Medical and Surgical Hospitals 622210 Psychiatric and Substance Abuse Hospitals 622210 Specialty (except Psychiatric and Substance Abuse) Hospitals 623110 Nursing Care Facilities (Skilled Nursing Facilities) 623210 Residential Intellectual and Developmental Disability Facilities 623220 Residential Mental Health and Substance Abuse Facilities 623311 Continuing Care Retirement Communities 623312 Assisted Living Facilities for the Elderly 623990 Other Residential Care Facilities 62410 Child and Youth Services 62410 Services for the Elderly and Persons with Disabilities 62410 Community Food Services | 621491 | HMO Medical Centers |
| All Other Outpatient Care Centers 621512 Diagnostic Imaging Centers 621610 Home Health Care Services 621910 Ambulance Services 621991 Blood and Organ Banks 621999 All Other Miscellaneous Ambulatory Health Care Services 622110 General Medical and Surgical Hospitals 622210 Psychiatric and Substance Abuse Hospitals 622210 Specialty (except Psychiatric and Substance Abuse) Hospitals 622310 Nursing Care Facilities (Skilled Nursing Facilities) 623210 Residential Intellectual and Developmental Disability Facilities 623220 Residential Mental Health and Substance Abuse Facilities 623311 Continuing Care Retirement Communities 623312 Assisted Living Facilities for the Elderly 623990 Other Residential Care Facilities 624110 Child and Youth Services 624120 Services for the Elderly and Persons with Disabilities 624210 Community Food Services | 621492 | Kidney Dialysis Centers |
| 621512 Diagnostic Imaging Centers 621610 Home Health Care Services 621910 Ambulance Services 621991 Blood and Organ Banks 621999 All Other Miscellaneous Ambulatory Health Care Services 622110 General Medical and Surgical Hospitals 622210 Psychiatric and Substance Abuse Hospitals 622210 Specialty (except Psychiatric and Substance Abuse) Hospitals 622310 Nursing Care Facilities (Skilled Nursing Facilities) 623210 Residential Intellectual and Developmental Disability Facilities 623220 Residential Mental Health and Substance Abuse Facilities 623311 Continuing Care Retirement Communities 623312 Assisted Living Facilities for the Elderly 623990 Other Residential Care Facilities 624110 Child and Youth Services 624120 Services for the Elderly and Persons with Disabilities 624210 Community Food Services | 621493 | Freestanding Ambulatory Surgical and Emergency Centers |
| 621610 Home Health Care Services 621910 Ambulance Services 621991 Blood and Organ Banks 621999 All Other Miscellaneous Ambulatory Health Care Services 622110 General Medical and Surgical Hospitals 622210 Psychiatric and Substance Abuse Hospitals 622310 Specialty (except Psychiatric and Substance Abuse) Hospitals 623110 Nursing Care Facilities (Skilled Nursing Facilities) 623210 Residential Intellectual and Developmental Disability Facilities 623220 Residential Mental Health and Substance Abuse Facilities 623311 Continuing Care Retirement Communities 623312 Assisted Living Facilities for the Elderly 623990 Other Residential Care Facilities 624110 Child and Youth Services 624120 Services for the Elderly and Persons with Disabilities 624190 Other Individual and Family Services 624210 Community Food Services | 621498 | All Other Outpatient Care Centers |
| 621910 Ambulance Services 621991 Blood and Organ Banks 621999 All Other Miscellaneous Ambulatory Health Care Services 622110 General Medical and Surgical Hospitals 622210 Psychiatric and Substance Abuse Hospitals 622310 Specialty (except Psychiatric and Substance Abuse) Hospitals 623110 Nursing Care Facilities (Skilled Nursing Facilities) 623210 Residential Intellectual and Developmental Disability Facilities 623220 Residential Mental Health and Substance Abuse Facilities 623211 Continuing Care Retirement Communities 623312 Assisted Living Facilities for the Elderly 623990 Other Residential Care Facilities 624110 Child and Youth Services 624120 Services for the Elderly and Persons with Disabilities 624190 Other Individual and Family Services 624210 Community Food Services | 621512 | Diagnostic Imaging Centers |
| 621991 Blood and Organ Banks 621999 All Other Miscellaneous Ambulatory Health Care Services 622110 General Medical and Surgical Hospitals 622210 Psychiatric and Substance Abuse Hospitals 622310 Specialty (except Psychiatric and Substance Abuse) Hospitals 623110 Nursing Care Facilities (Skilled Nursing Facilities) 623210 Residential Intellectual and Developmental Disability Facilities 623220 Residential Mental Health and Substance Abuse Facilities 623311 Continuing Care Retirement Communities 623312 Assisted Living Facilities for the Elderly 623990 Other Residential Care Facilities 624110 Child and Youth Services 624120 Services for the Elderly and Persons with Disabilities 624190 Other Individual and Family Services 624210 Community Food Services | 621610 | Home Health Care Services |
| 621999 All Other Miscellaneous Ambulatory Health Care Services 622110 General Medical and Surgical Hospitals 622210 Psychiatric and Substance Abuse Hospitals 622310 Specialty (except Psychiatric and Substance Abuse) Hospitals 623110 Nursing Care Facilities (Skilled Nursing Facilities) 623210 Residential Intellectual and Developmental Disability Facilities 623220 Residential Mental Health and Substance Abuse Facilities 623311 Continuing Care Retirement Communities 623312 Assisted Living Facilities for the Elderly 623990 Other Residential Care Facilities 624110 Child and Youth Services 624120 Services for the Elderly and Persons with Disabilities 624190 Other Individual and Family Services 624210 Community Food Services | 621910 | Ambulance Services |
| 622110 General Medical and Surgical Hospitals 622210 Psychiatric and Substance Abuse Hospitals 622310 Specialty (except Psychiatric and Substance Abuse) Hospitals 623110 Nursing Care Facilities (Skilled Nursing Facilities) 623210 Residential Intellectual and Developmental Disability Facilities 623220 Residential Mental Health and Substance Abuse Facilities 623311 Continuing Care Retirement Communities 623312 Assisted Living Facilities for the Elderly 623990 Other Residential Care Facilities 624110 Child and Youth Services 624120 Services for the Elderly and Persons with Disabilities 624190 Other Individual and Family Services 624210 Community Food Services | 621991 | Blood and Organ Banks |
| 622210 Psychiatric and Substance Abuse Hospitals 622310 Specialty (except Psychiatric and Substance Abuse) Hospitals 623110 Nursing Care Facilities (Skilled Nursing Facilities) 623210 Residential Intellectual and Developmental Disability Facilities 623220 Residential Mental Health and Substance Abuse Facilities 623211 Continuing Care Retirement Communities 623312 Assisted Living Facilities for the Elderly 623990 Other Residential Care Facilities 624110 Child and Youth Services 624120 Services for the Elderly and Persons with Disabilities 624190 Other Individual and Family Services 624210 Community Food Services | 621999 | All Other Miscellaneous Ambulatory Health Care Services |
| Specialty (except Psychiatric and Substance Abuse) Hospitals Nursing Care Facilities (Skilled Nursing Facilities) Residential Intellectual and Developmental Disability Facilities Residential Mental Health and Substance Abuse Facilities Continuing Care Retirement Communities Assisted Living Facilities for the Elderly Child and Youth Services Child and Youth Services Cathrol Other Individual and Family Services Community Food Services Community Food Services | 622110 | General Medical and Surgical Hospitals |
| 623110 Nursing Care Facilities (Skilled Nursing Facilities) 623210 Residential Intellectual and Developmental Disability Facilities 623220 Residential Mental Health and Substance Abuse Facilities 623311 Continuing Care Retirement Communities 623312 Assisted Living Facilities for the Elderly 623990 Other Residential Care Facilities 624110 Child and Youth Services 624120 Services for the Elderly and Persons with Disabilities 624190 Other Individual and Family Services 624210 Community Food Services | 622210 | Psychiatric and Substance Abuse Hospitals |
| 623210 Residential Intellectual and Developmental Disability Facilities 623220 Residential Mental Health and Substance Abuse Facilities 623311 Continuing Care Retirement Communities 623312 Assisted Living Facilities for the Elderly 623990 Other Residential Care Facilities 624110 Child and Youth Services 624120 Services for the Elderly and Persons with Disabilities 624190 Other Individual and Family Services 624210 Community Food Services | 622310 | Specialty (except Psychiatric and Substance Abuse) Hospitals |
| 623220 Residential Mental Health and Substance Abuse Facilities 623311 Continuing Care Retirement Communities 623312 Assisted Living Facilities for the Elderly 623990 Other Residential Care Facilities 624110 Child and Youth Services 624120 Services for the Elderly and Persons with Disabilities 624190 Other Individual and Family Services 624210 Community Food Services | 623110 | Nursing Care Facilities (Skilled Nursing Facilities) |
| 623311 Continuing Care Retirement Communities 623312 Assisted Living Facilities for the Elderly 623990 Other Residential Care Facilities 624110 Child and Youth Services 624120 Services for the Elderly and Persons with Disabilities 624190 Other Individual and Family Services 624210 Community Food Services | 623210 | Residential Intellectual and Developmental Disability Facilities |
| 623312 Assisted Living Facilities for the Elderly 623990 Other Residential Care Facilities 624110 Child and Youth Services 624120 Services for the Elderly and Persons with Disabilities 624190 Other Individual and Family Services 624210 Community Food Services | 623220 | Residential Mental Health and Substance Abuse Facilities |
| 623990 Other Residential Care Facilities 624110 Child and Youth Services 624120 Services for the Elderly and Persons with Disabilities 624190 Other Individual and Family Services 624210 Community Food Services | 623311 | Continuing Care Retirement Communities |
| 624110 Child and Youth Services 624120 Services for the Elderly and Persons with Disabilities 624190 Other Individual and Family Services 624210 Community Food Services | 623312 | Assisted Living Facilities for the Elderly |
| 624120 Services for the Elderly and Persons with Disabilities 624190 Other Individual and Family Services 624210 Community Food Services | 623990 | Other Residential Care Facilities |
| 624190 Other Individual and Family Services 624210 Community Food Services | 624110 | Child and Youth Services |
| 624210 Community Food Services | 624120 | Services for the Elderly and Persons with Disabilities |
| | 624190 | Other Individual and Family Services |
| 624221 Temporary Shelters | 624210 | Community Food Services |
| | 624221 | Temporary Shelters |

| 624229 | Other Community Housing Services |
|--------|-------------------------------------|
| 624230 | Emergency and Other Relief Services |
| 902622 | Hospitals (State Government) |
| 903622 | Hospitals (Local Government) |

PROFESSIONAL AND BUSINESS SERVICES

| NAICS CODE | DESCRIPTION |
|------------|--|
| 541110 | Offices of Lawyers |
| 541191 | Title Abstract and Settlement Offices |
| 541199 | All Other Legal Services |
| 541211 | Offices of Certified Public Accountants |
| 541213 | Tax Preparation Services |
| 541214 | Payroll Services |
| 541219 | Other Accounting Services |
| 541430 | Graphic Design Services |
| 541490 | Other Specialized Design Services |
| 541611 | Administrative Management and General Management Consulting Services |
| 541612 | Human Resources Consulting Services |
| 541613 | Marketing Consulting Services |
| 541614 | Process, Physical Distribution, and Logistics Consulting Services |
| 541618 | Other Management Consulting Services |
| 541620 | Environmental Consulting Services |
| 541690 | Other Scientific and Technical Consulting Services |
| 541810 | Advertising Agencies |
| 541820 | Public Relations Agencies |
| 541830 | Media Buying Agencies |
| 541840 | Media Representatives |

| 541850 | Outdoor Advertising |
|--------|---|
| 541860 | Direct Mail Advertising |
| 541870 | Advertising Material Distribution Services |
| 541890 | Other Services Related to Advertising |
| 541921 | Photography Studios, Portrait |
| 541922 | Commercial Photography |
| 541930 | Translation and Interpretation Services |
| 551112 | Offices of Other Holding Companies |
| 551114 | Corporate, Subsidiary, and Regional Managing Offices |
| 561110 | Office Administrative Services |
| 561210 | Facilities Support Services |
| 561311 | Employment Placement Agencies |
| 561312 | Executive Search Services |
| 561320 | Temporary Help Services |
| 561330 | Professional Employer Organizations |
| 561410 | Document Preparation Services |
| 561421 | Telephone Answering Services |
| 561422 | Telemarketing Bureaus and Other Contact Centers |
| 561431 | Private Mail Centers |
| 561439 | Other Business Service Centers (including Copy Shops) |
| 561440 | Collection Agencies |
| 561450 | Credit Bureaus |
| 561491 | Repossession Services |
| 561492 | Court Reporting and Stenotype Services |
| 561499 | All Other Business Support Services |
| 561611 | Investigation Services |
| 561612 | Security Guards and Patrol Services |
| 561613 | Armored Car Services |
| | |

| 561621 | Security Systems Services (except Locksmiths) |
|--------|---|
| 561622 | Locksmiths |
| 561710 | Exterminating and Pest Control Services |
| 561720 | Janitorial Services |
| 561730 | Landscaping Services |
| 561740 | Carpet and Upholstery Cleaning Services |
| 561790 | Other Services to Buildings and Dwellings |
| 561910 | Packaging and Labeling Services |
| 561990 | All Other Support Services |
| | |

FINANCE, BANKING, INSURANCE, AND REAL ESTATE (FIRE)

| NAICS CODE | DESCRIPTION |
|------------|--|
| 521110 | Monetary Authorities-Central Bank |
| 522110 | Commercial Banking |
| 522120 | Savings Institutions |
| 522130 | Credit Unions |
| 522190 | Other Depository Credit Intermediation |
| 522210 | Credit Card Issuing |
| 522220 | Sales Financing |
| 522291 | Consumer Lending |
| 522292 | Real Estate Credit |
| 522293 | International Trade Financing |
| 522294 | Secondary Market Financing |
| 522298 | All Other Nondepository Credit Intermediation |
| 522310 | Mortgage and Nonmortgage Loan Brokers |
| 522320 | Financial Transactions Processing, Reserve, and Clearinghouse Activities |
| 522390 | Other Activities Related to Credit Intermediation |

| - | |
|--------|--|
| 523110 | Investment Banking and Securities Dealing |
| 523120 | Securities Brokerage |
| 523130 | Commodity Contracts Dealing |
| 523140 | Commodity Contracts Brokerage |
| 523210 | Securities and Commodity Exchanges |
| 523910 | Miscellaneous Intermediation |
| 523920 | Portfolio Management |
| 523930 | Investment Advice |
| 523991 | Trust, Fiduciary, and Custody Activities |
| 523999 | Miscellaneous Financial Investment Activities |
| 524113 | Direct Life Insurance Carriers |
| 524114 | Direct Health and Medical Insurance Carriers |
| 524126 | Direct Property and Casualty Insurance Carriers |
| 524127 | Direct Title Insurance Carriers |
| 524128 | Other Direct Insurance (except Life, Health, and Medical) Carriers |
| 524130 | Reinsurance Carriers |
| 524210 | Insurance Agencies and Brokerages |
| 524291 | Claims Adjusting |
| 524292 | Third Party Administration of Insurance and Pension Funds |
| 524298 | All Other Insurance Related Activities |
| 525110 | Pension Funds |
| 525120 | Health and Welfare Funds |
| 525190 | Other Insurance Funds |
| 525910 | Open-End Investment Funds |
| 525920 | Trusts, Estates, and Agency Accounts |
| 525990 | Other Financial Vehicles |
| 531110 | Lessors of Residential Buildings and Dwellings |
| 531120 | Lessors of Nonresidential Buildings (except Miniwarehouses) |
| - | |

| 531130 | Lessors of Miniwarehouses and Self-Storage Units |
|--------|---|
| 531190 | Lessors of Other Real Estate Property |
| 531210 | Offices of Real Estate Agents and Brokers |
| 531311 | Residential Property Managers |
| 531312 | Nonresidential Property Managers |
| 531320 | Offices of Real Estate Appraisers |
| 531390 | Other Activities Related to Real Estate |
| 532411 | Commercial Air, Rail, and Water Transportation Equipment Rental and Leasing |
| 532412 | Construction, Mining, and Forestry Machinery and Equipment Rental and Leasing |
| 532420 | Office Machinery and Equipment Rental and Leasing |
| 532490 | Other Commercial and Industrial Machinery and Equipment Rental and Leasing |
| 533110 | Lessors of Nonfinancial Intangible Assets (except Copyrighted Works) |
| 551111 | Offices of Bank Holding Companies |
| | |

INFORMATION AND COMMUNICATIONS

| NAICS CODE | DESCRIPTION |
|------------|---|
| 323111 | Commercial Printing (except Screen and Books) |
| 323113 | Commercial Screen Printing |
| 323117 | Books Printing |
| 323120 | Support Activities for Printing |
| 511110 | Newspaper Publishers |
| 511120 | Periodical Publishers |
| 511130 | Book Publishers |
| 511140 | Directory and Mailing List Publishers |
| 511191 | Greeting Card Publishers |
| 511199 | All Other Publishers |
| 512110 | Motion Picture and Video Production |

| 512120 | Motion Picture and Video Distribution |
|--------|---|
| 512131 | Motion Picture Theaters (except Drive-Ins) |
| 512132 | Drive-In Motion Picture Theaters |
| 512191 | Teleproduction and Other Postproduction Services |
| 512199 | Other Motion Picture and Video Industries |
| 512230 | Music Publishers |
| 512240 | Sound Recording Studios |
| 512250 | Record Production and Distribution |
| 512290 | Other Sound Recording Industries |
| 515111 | Radio Networks |
| 515112 | Radio Stations |
| 515120 | Television Broadcasting |
| 515210 | Cable and Other Subscription Programming |
| 519110 | News Syndicates |
| 519120 | Libraries and Archives |
| 519130 | Internet Publishing and Broadcasting and Web Search Portals |
| 519190 | All Other Information Services |
| · | |

EDUCATION AND KNOWLEDGE CREATION

| NAICS CODE | DESCRIPTION |
|------------|--|
| 485410 | School and Employee Bus Transportation |
| 541720 | Research and Development in the Social Sciences and Humanities |
| 541910 | Marketing Research and Public Opinion Polling |
| 541990 | All Other Professional, Scientific, and Technical Services |
| 611110 | Elementary and Secondary Schools |
| 611210 | Junior Colleges |
| 611310 | Colleges, Universities, and Professional Schools |

| 611410 | Business and Secretarial Schools |
|--------|---|
| 611420 | Computer Training |
| 611430 | Professional and Management Development Training |
| 611511 | Cosmetology and Barber Schools |
| 611512 | Flight Training |
| 611513 | Apprenticeship Training |
| 611519 | Other Technical and Trade Schools |
| 611610 | Fine Arts Schools |
| 611620 | Sports and Recreation Instruction |
| 611630 | Language Schools |
| 611691 | Exam Preparation and Tutoring |
| 611692 | Automobile Driving Schools |
| 611699 | All Other Miscellaneous Schools and Instruction |
| 611710 | Educational Support Services |
| 624310 | Vocational Rehabilitation Services |
| 624410 | Child Day Care Services |
| 902611 | Elementary and Secondary Schools (State Government) |
| 902612 | Colleges, Universities, and Professional Schools (State Government) |
| 902619 | All Other Schools and Educational Support Services (State Government) |
| 903611 | Elementary and Secondary Schools (Local Government) |
| 903612 | Colleges, Universities, and Professional Schools (Local Government) |
| 903619 | All Other Schools and Educational Support Services (Local Government) |
| | |

AGRICULTURE AND FOOD

| NAICS CODE | DESCRIPTION |
|------------|-------------------|
| 111000 | Crop Production |
| 112000 | Animal Production |

| 113110 | Timber Tract Operations |
|--------|--|
| 113210 | Forest Nurseries and Gathering of Forest Products |
| | |
| 113310 | Logging |
| 114111 | Finfish Fishing |
| 114112 | Shellfish Fishing |
| 114119 | Other Marine Fishing |
| 114210 | Hunting and Trapping |
| 115111 | Cotton Ginning |
| 115112 | Soil Preparation, Planting, and Cultivating |
| 115113 | Crop Harvesting, Primarily by Machine |
| 115114 | Postharvest Crop Activities (except Cotton Ginning) |
| 115115 | Farm Labor Contractors and Crew Leaders |
| 115116 | Farm Management Services |
| 115210 | Support Activities for Animal Production |
| 115310 | Support Activities for Forestry |
| 311211 | Flour Milling |
| 311212 | Rice Milling |
| 311213 | Malt Manufacturing |
| 311221 | Wet Corn Milling |
| 311224 | Soybean and Other Oilseed Processing |
| 311225 | Fats and Oils Refining and Blending |
| 311230 | Breakfast Cereal Manufacturing |
| 311313 | Beet Sugar Manufacturing |
| 311314 | Cane Sugar Manufacturing |
| 311340 | Nonchocolate Confectionery Manufacturing |
| 311351 | Chocolate and Confectionery Manufacturing from Cacao Beans |
| 311352 | Confectionery Manufacturing from Purchased Chocolate |
| 311411 | Frozen Fruit, Juice, and Vegetable Manufacturing |

| 311421 Froit and Vegetable Canning 311422 Specialty Canning 311423 Dried and Dehydrated Food Manufacturing 311511 Fluid Milk Manufacturing 311512 Creamery Butter Manufacturing 311513 Cheese Manufacturing 311514 Dry, Condensed, and Evaporated Dairy Product Manufacturing 311515 Ice Cream and Frozen Dessert Manufacturing 311510 Ice Cream and Frozen Dessert Manufacturing 311511 Animal (except Poultry) Slaughtering 311611 Animal (except Poultry) Slaughtering 311612 Meat Processed from Carcasses 311613 Rendering and Meat Byproduct Processing 311615 Poultry Processing 311710 Seafood Product Preparation and Packaging 311811 Retail Bakeries 311812 Commercial Bakeries 311813 Frozen Cakes, Pies, and Other Pastries Manufacturing 311821 Cookie and Cracker Manufacturing 311824 Dry Pasta, Dough, and Flour Mixes Manufacturing from Purchased Flour 311830 Tortilla Manufacturing 311911 Roasted Nuts and Peanut Butter Manufacturing 311910 Coffee and Tea Manufacturing 311930 Flavoring Syrup and Concentrate Manufacturing 311941 Mayonnalse, Dressing, and Other Prepared Sauce Manufacturing 311941 Mayonnalse, Dressing, and Other Prepared Sauce Manufacturing 311991 Perishable Prepared Food Manufacturing | 211412 | Francis Consister Food Manufostruis |
|---|--------|--|
| 311422 Specialty Canning 311423 Dried and Dehydrated Food Manufacturing 311511 Fluid Milk Manufacturing 311512 Creamery Butter Manufacturing 311513 Cheese Manufacturing 311514 Dry, Condensed, and Evaporated Dairy Product Manufacturing 311520 Ice Cream and Frozen Dessert Manufacturing 311611 Animal (except Poultry) Slaughtering 311612 Meat Processed from Carcasses 311613 Rendering and Meat Byproduct Processing 311615 Poultry Processing 311615 Poutry Processing 311710 Seafood Product Preparation and Packaging 311811 Retail Bakeries 311812 Commercial Bakeries 311813 Frozen Cakes, Pies, and Other Pastries Manufacturing 311821 Cookie and Cracker Manufacturing 311824 Dry Pasta, Dough, and Flour Mixes Manufacturing from Purchased Flour 311830 Tortilla Manufacturing 311911 Roasted Nuts and Peanut Butter Manufacturing 311919 Other Snack Food Manufacturing 311920 Coffee and Tea Manufacturing 311941 Mayonnaise, Dressing, and Other Prepared Sauce Manufacturing 311942 Spice and Extract Manufacturing 311991 Perishable Prepared Food Manufacturing | 311412 | Frozen Specialty Food Manufacturing |
| 311423 Dried and Dehydrated Food Manufacturing 311511 Fluid Milk Manufacturing 311512 Creamery Butter Manufacturing 311513 Cheese Manufacturing 311514 Dry, Condensed, and Evaporated Dairy Product Manufacturing 311520 Ice Cream and Frozen Dessert Manufacturing 311611 Animal (except Poultry) Slaughtering 311612 Meat Processed from Carcasses 311613 Rendering and Meat Byproduct Processing 311615 Poultry Processing 311710 Seafood Product Preparation and Packaging 311811 Retail Bakeries 311812 Commercial Bakeries 311813 Frozen Cakes, Pies, and Other Pastries Manufacturing 311821 Cookie and Cracker Manufacturing 311824 Dry Pasta, Dough, and Flour Mixes Manufacturing from Purchased Flour 311830 Tortilla Manufacturing 311911 Roasted Nuts and Peanut Butter Manufacturing 311919 Other Snack Food Manufacturing 311920 Coffee and Tea Manufacturing 311941 Mayonnaise, Dressing, and Other Prepared Sauce Manufacturing 311941 Mayonnaise, Dressing, and Other Prepared Sauce Manufacturing 311991 Perishable Prepared Food Manufacturing | 311421 | Fruit and Vegetable Canning |
| 311511 Fluid Milk Manufacturing 311512 Creamery Butter Manufacturing 311513 Cheese Manufacturing 311514 Dry, Condensed, and Evaporated Dairy Product Manufacturing 311520 Ice Cream and Frozen Dessert Manufacturing 311611 Animal (except Poultry) Slaughtering 311612 Meat Processed from Carcasses 311613 Rendering and Meat Byproduct Processing 311615 Poultry Processing 311710 Seafood Product Preparation and Packaging 311811 Retail Bakeries 311812 Commercial Bakeries 311813 Frozen Cakes, Pies, and Other Pastries Manufacturing 311821 Cookie and Cracker Manufacturing 311824 Dry Pasta, Dough, and Flour Mixes Manufacturing from Purchased Flour 311830 Tortilla Manufacturing 311911 Roasted Nuts and Peanut Butter Manufacturing 311919 Other Snack Food Manufacturing 311920 Coffee and Tea Manufacturing 311941 Mayonnaise, Dressing, and Other Prepared Sauce Manufacturing 311942 Spice and Extract Manufacturing 311991 Perishable Prepared Food Manufacturing | 311422 | Specialty Canning |
| 311512 Creamery Butter Manufacturing 311513 Cheese Manufacturing 311514 Dry, Condensed, and Evaporated Dairy Product Manufacturing 311520 Ice Cream and Frozen Dessert Manufacturing 311611 Animal (except Poultry) Slaughtering 311612 Meat Processed from Carcasses 311613 Rendering and Meat Byproduct Processing 311615 Poultry Processing 311710 Seafood Product Preparation and Packaging 311811 Retail Bakeries 311812 Commercial Bakeries 311813 Frozen Cakes, Pies, and Other Pastries Manufacturing 311821 Cookie and Cracker Manufacturing 311824 Dry Pasta, Dough, and Flour Mixes Manufacturing from Purchased Flour 311830 Tortilla Manufacturing 311911 Roasted Nuts and Peanut Butter Manufacturing 311910 Other Snack Food Manufacturing 311920 Coffee and Tea Manufacturing 311930 Flavoring Syrup and Concentrate Manufacturing 311941 Mayonnaise, Dressing, and Other Prepared Sauce Manufacturing 311942 Spice and Extract Manufacturing 311991 Perishable Prepared Food Manufacturing | 311423 | Dried and Dehydrated Food Manufacturing |
| 311513 Cheese Manufacturing 311514 Dry, Condensed, and Evaporated Dairy Product Manufacturing 311520 Ice Cream and Frozen Dessert Manufacturing 311611 Animal (except Poultry) Slaughtering 311612 Meat Processed from Carcasses 311613 Rendering and Meat Byproduct Processing 311615 Poultry Processing 311710 Seafood Product Preparation and Packaging 311811 Retail Bakeries 311812 Commercial Bakeries 311813 Frozen Cakes, Pies, and Other Pastries Manufacturing 311821 Cookie and Cracker Manufacturing 311824 Dry Pasta, Dough, and Flour Mixes Manufacturing from Purchased Flour 311830 Tortilla Manufacturing 311911 Roasted Nuts and Peanut Butter Manufacturing 311910 Other Snack Food Manufacturing 311920 Coffee and Tea Manufacturing 311930 Flavoring Syrup and Concentrate Manufacturing 311941 Mayonnaise, Dressing, and Other Prepared Sauce Manufacturing 311942 Spice and Extract Manufacturing 311991 Perishable Prepared Food Manufacturing | 311511 | Fluid Milk Manufacturing |
| 311514 Dry, Condensed, and Evaporated Dairy Product Manufacturing 311520 Ice Cream and Frozen Dessert Manufacturing 311611 Animal (except Poultry) Slaughtering 311612 Meat Processed from Carcasses 311613 Rendering and Meat Byproduct Processing 311615 Poultry Processing 311710 Seafood Product Preparation and Packaging 311811 Retail Bakeries 311812 Commercial Bakeries 311813 Frozen Cakes, Pies, and Other Pastries Manufacturing 311821 Cookie and Cracker Manufacturing 311824 Dry Pasta, Dough, and Flour Mixes Manufacturing from Purchased Flour 311830 Tortilla Manufacturing 311911 Roasted Nuts and Peanut Butter Manufacturing 311910 Other Snack Food Manufacturing 311920 Coffee and Tea Manufacturing 311930 Flavoring Syrup and Concentrate Manufacturing 311941 Mayonnaise, Dressing, and Other Prepared Sauce Manufacturing 311942 Spice and Extract Manufacturing 311991 Perishable Prepared Food Manufacturing | 311512 | Creamery Butter Manufacturing |
| 311520 Ice Cream and Frozen Dessert Manufacturing 311611 Animal (except Poultry) Slaughtering 311612 Meat Processed from Carcasses 311613 Rendering and Meat Byproduct Processing 311615 Poultry Processing 311710 Seafood Product Preparation and Packaging 311811 Retail Bakeries 311812 Commercial Bakeries 311813 Frozen Cakes, Pies, and Other Pastries Manufacturing 311821 Cookie and Cracker Manufacturing 311824 Dry Pasta, Dough, and Flour Mixes Manufacturing from Purchased Flour 311830 Tortilla Manufacturing 311911 Roasted Nuts and Peanut Butter Manufacturing 311910 Other Snack Food Manufacturing 311920 Coffee and Tea Manufacturing 311930 Flavoring Syrup and Concentrate Manufacturing 311941 Mayonnaise, Dressing, and Other Prepared Sauce Manufacturing 311942 Spice and Extract Manufacturing 311991 Perishable Prepared Food Manufacturing | 311513 | Cheese Manufacturing |
| 311611 Animal (except Poultry) Slaughtering 311612 Meat Processed from Carcasses 311613 Rendering and Meat Byproduct Processing 311615 Poultry Processing 311710 Seafood Product Preparation and Packaging 311811 Retail Bakeries 311812 Commercial Bakeries 311813 Frozen Cakes, Pies, and Other Pastries Manufacturing 311821 Cookie and Cracker Manufacturing 311824 Dry Pasta, Dough, and Flour Mixes Manufacturing from Purchased Flour 311830 Tortilla Manufacturing 311911 Roasted Nuts and Peanut Butter Manufacturing 311919 Other Snack Food Manufacturing 311920 Coffee and Tea Manufacturing 311930 Flavoring Syrup and Concentrate Manufacturing 311941 Mayonnaise, Dressing, and Other Prepared Sauce Manufacturing 311942 Spice and Extract Manufacturing 311991 Perishable Prepared Food Manufacturing | 311514 | Dry, Condensed, and Evaporated Dairy Product Manufacturing |
| 311612 Meat Processed from Carcasses 311613 Rendering and Meat Byproduct Processing 311615 Poultry Processing 311710 Seafood Product Preparation and Packaging 311811 Retail Bakeries 311812 Commercial Bakeries 311813 Frozen Cakes, Pies, and Other Pastries Manufacturing 311821 Cookie and Cracker Manufacturing 311824 Dry Pasta, Dough, and Flour Mixes Manufacturing from Purchased Flour 311830 Tortilla Manufacturing 311911 Roasted Nuts and Peanut Butter Manufacturing 311919 Other Snack Food Manufacturing 311920 Coffee and Tea Manufacturing 311930 Flavoring Syrup and Concentrate Manufacturing 311941 Mayonnaise, Dressing, and Other Prepared Sauce Manufacturing 311942 Spice and Extract Manufacturing 311991 Perishable Prepared Food Manufacturing | 311520 | Ice Cream and Frozen Dessert Manufacturing |
| 311613 Rendering and Meat Byproduct Processing 311615 Poultry Processing 311710 Seafood Product Preparation and Packaging 311811 Retail Bakeries 311812 Commercial Bakeries 311813 Frozen Cakes, Pies, and Other Pastries Manufacturing 311821 Cookie and Cracker Manufacturing 311824 Dry Pasta, Dough, and Flour Mixes Manufacturing from Purchased Flour 311830 Tortilla Manufacturing 311911 Roasted Nuts and Peanut Butter Manufacturing 311919 Other Snack Food Manufacturing 311920 Coffee and Tea Manufacturing 311930 Flavoring Syrup and Concentrate Manufacturing 311941 Mayonnaise, Dressing, and Other Prepared Sauce Manufacturing 311942 Spice and Extract Manufacturing 311991 Perishable Prepared Food Manufacturing | 311611 | Animal (except Poultry) Slaughtering |
| 311615 Poultry Processing 311710 Seafood Product Preparation and Packaging 311811 Retail Bakeries 311812 Commercial Bakeries 311813 Frozen Cakes, Pies, and Other Pastries Manufacturing 311821 Cookie and Cracker Manufacturing 311824 Dry Pasta, Dough, and Flour Mixes Manufacturing from Purchased Flour 311830 Tortilla Manufacturing 311911 Roasted Nuts and Peanut Butter Manufacturing 311919 Other Snack Food Manufacturing 311920 Coffee and Tea Manufacturing 311930 Flavoring Syrup and Concentrate Manufacturing 311941 Mayonnaise, Dressing, and Other Prepared Sauce Manufacturing 311942 Spice and Extract Manufacturing 311991 Perishable Prepared Food Manufacturing | 311612 | Meat Processed from Carcasses |
| 311710 Seafood Product Preparation and Packaging 311811 Retail Bakeries 311812 Commercial Bakeries 311813 Frozen Cakes, Pies, and Other Pastries Manufacturing 311821 Cookie and Cracker Manufacturing 311824 Dry Pasta, Dough, and Flour Mixes Manufacturing from Purchased Flour 311830 Tortilla Manufacturing 311911 Roasted Nuts and Peanut Butter Manufacturing 311919 Other Snack Food Manufacturing 311920 Coffee and Tea Manufacturing 311930 Flavoring Syrup and Concentrate Manufacturing 311941 Mayonnaise, Dressing, and Other Prepared Sauce Manufacturing 311942 Spice and Extract Manufacturing 311991 Perishable Prepared Food Manufacturing | 311613 | Rendering and Meat Byproduct Processing |
| 311811 Retail Bakeries 311812 Commercial Bakeries 311813 Frozen Cakes, Pies, and Other Pastries Manufacturing 311821 Cookie and Cracker Manufacturing 311824 Dry Pasta, Dough, and Flour Mixes Manufacturing from Purchased Flour 311830 Tortilla Manufacturing 311911 Roasted Nuts and Peanut Butter Manufacturing 311919 Other Snack Food Manufacturing 311920 Coffee and Tea Manufacturing 311930 Flavoring Syrup and Concentrate Manufacturing 311941 Mayonnaise, Dressing, and Other Prepared Sauce Manufacturing 311942 Spice and Extract Manufacturing 311991 Perishable Prepared Food Manufacturing | 311615 | Poultry Processing |
| 311812 Commercial Bakeries 311813 Frozen Cakes, Pies, and Other Pastries Manufacturing 311821 Cookie and Cracker Manufacturing 311824 Dry Pasta, Dough, and Flour Mixes Manufacturing from Purchased Flour 311830 Tortilla Manufacturing 311911 Roasted Nuts and Peanut Butter Manufacturing 311919 Other Snack Food Manufacturing 311920 Coffee and Tea Manufacturing 311930 Flavoring Syrup and Concentrate Manufacturing 311941 Mayonnaise, Dressing, and Other Prepared Sauce Manufacturing 311942 Spice and Extract Manufacturing 311991 Perishable Prepared Food Manufacturing | 311710 | Seafood Product Preparation and Packaging |
| 311813 Frozen Cakes, Pies, and Other Pastries Manufacturing 311821 Cookie and Cracker Manufacturing 311824 Dry Pasta, Dough, and Flour Mixes Manufacturing from Purchased Flour 311830 Tortilla Manufacturing 311911 Roasted Nuts and Peanut Butter Manufacturing 311919 Other Snack Food Manufacturing 311920 Coffee and Tea Manufacturing 311930 Flavoring Syrup and Concentrate Manufacturing 311941 Mayonnaise, Dressing, and Other Prepared Sauce Manufacturing 311942 Spice and Extract Manufacturing 311991 Perishable Prepared Food Manufacturing | 311811 | Retail Bakeries |
| 311821 Cookie and Cracker Manufacturing 311824 Dry Pasta, Dough, and Flour Mixes Manufacturing from Purchased Flour 311830 Tortilla Manufacturing 311911 Roasted Nuts and Peanut Butter Manufacturing 311919 Other Snack Food Manufacturing 311920 Coffee and Tea Manufacturing 311930 Flavoring Syrup and Concentrate Manufacturing 311941 Mayonnaise, Dressing, and Other Prepared Sauce Manufacturing 311942 Spice and Extract Manufacturing 311991 Perishable Prepared Food Manufacturing | 311812 | Commercial Bakeries |
| 311824 Dry Pasta, Dough, and Flour Mixes Manufacturing from Purchased Flour 311830 Tortilla Manufacturing 311911 Roasted Nuts and Peanut Butter Manufacturing 311919 Other Snack Food Manufacturing 311920 Coffee and Tea Manufacturing 311930 Flavoring Syrup and Concentrate Manufacturing 311941 Mayonnaise, Dressing, and Other Prepared Sauce Manufacturing 311942 Spice and Extract Manufacturing 311991 Perishable Prepared Food Manufacturing | 311813 | Frozen Cakes, Pies, and Other Pastries Manufacturing |
| 311830 Tortilla Manufacturing 311911 Roasted Nuts and Peanut Butter Manufacturing 311919 Other Snack Food Manufacturing 311920 Coffee and Tea Manufacturing 311930 Flavoring Syrup and Concentrate Manufacturing 311941 Mayonnaise, Dressing, and Other Prepared Sauce Manufacturing 311942 Spice and Extract Manufacturing 311991 Perishable Prepared Food Manufacturing | 311821 | Cookie and Cracker Manufacturing |
| 311911 Roasted Nuts and Peanut Butter Manufacturing 311919 Other Snack Food Manufacturing 311920 Coffee and Tea Manufacturing 311930 Flavoring Syrup and Concentrate Manufacturing 311941 Mayonnaise, Dressing, and Other Prepared Sauce Manufacturing 311942 Spice and Extract Manufacturing 311991 Perishable Prepared Food Manufacturing | 311824 | Dry Pasta, Dough, and Flour Mixes Manufacturing from Purchased Flour |
| 311919 Other Snack Food Manufacturing 311920 Coffee and Tea Manufacturing 311930 Flavoring Syrup and Concentrate Manufacturing 311941 Mayonnaise, Dressing, and Other Prepared Sauce Manufacturing 311942 Spice and Extract Manufacturing 311991 Perishable Prepared Food Manufacturing | 311830 | Tortilla Manufacturing |
| 311920 Coffee and Tea Manufacturing 311930 Flavoring Syrup and Concentrate Manufacturing 311941 Mayonnaise, Dressing, and Other Prepared Sauce Manufacturing 311942 Spice and Extract Manufacturing 311991 Perishable Prepared Food Manufacturing | 311911 | Roasted Nuts and Peanut Butter Manufacturing |
| 311930 Flavoring Syrup and Concentrate Manufacturing 311941 Mayonnaise, Dressing, and Other Prepared Sauce Manufacturing 311942 Spice and Extract Manufacturing 311991 Perishable Prepared Food Manufacturing | 311919 | Other Snack Food Manufacturing |
| 311941 Mayonnaise, Dressing, and Other Prepared Sauce Manufacturing 311942 Spice and Extract Manufacturing 311991 Perishable Prepared Food Manufacturing | 311920 | Coffee and Tea Manufacturing |
| 311942 Spice and Extract Manufacturing 311991 Perishable Prepared Food Manufacturing | 311930 | Flavoring Syrup and Concentrate Manufacturing |
| 311991 Perishable Prepared Food Manufacturing | 311941 | Mayonnaise, Dressing, and Other Prepared Sauce Manufacturing |
| <u> </u> | 311942 | Spice and Extract Manufacturing |
| 311999 All Other Miscellaneous Food Manufacturing | 311991 | Perishable Prepared Food Manufacturing |
| | 311999 | All Other Miscellaneous Food Manufacturing |

| 312111 | Soft Drink Manufacturing |
|--------|--|
| 312112 | Bottled Water Manufacturing |
| 312113 | Ice Manufacturing |
| 312120 | Breweries |
| 312130 | Wineries |
| 312140 | Distilleries |
| 423820 | Farm and Garden Machinery and Equipment Merchant Wholesalers |
| 424810 | Beer and Ale Merchant Wholesalers |
| 424820 | Wine and Distilled Alcoholic Beverage Merchant Wholesalers |
| 541940 | Veterinary Services |
| | |

BUILDING AND DESIGN

| NAICS CODE | DESCRIPTION |
|------------|---|
| 236115 | New Single-Family Housing Construction (except For-Sale Builders) |
| 236116 | New Multifamily Housing Construction (except For-Sale Builders) |
| 236117 | New Housing For-Sale Builders |
| 236118 | Residential Remodelers |
| 236210 | Industrial Building Construction |
| 236220 | Commercial and Institutional Building Construction |
| 237210 | Land Subdivision |
| 238110 | Poured Concrete Foundation and Structure Contractors |
| 238120 | Structural Steel and Precast Concrete Contractors |
| 238130 | Framing Contractors |
| 238140 | Masonry Contractors |
| 238150 | Glass and Glazing Contractors |
| 238160 | Roofing Contractors |
| 238170 | Siding Contractors |

| 238190 | Other Foundation, Structure, and Building Exterior Contractors |
|--------|--|
| 238210 | Electrical Contractors and Other Wiring Installation Contractors |
| 238220 | Plumbing, Heating, and Air-Conditioning Contractors |
| 238290 | Other Building Equipment Contractors |
| 238310 | Drywall and Insulation Contractors |
| 238320 | Painting and Wall Covering Contractors |
| 238330 | Flooring Contractors |
| 238340 | Tile and Terrazzo Contractors |
| 238350 | Finish Carpentry Contractors |
| 238390 | Other Building Finishing Contractors |
| 238910 | Site Preparation Contractors |
| 238990 | All Other Specialty Trade Contractors |
| 327310 | Cement Manufacturing |
| 327320 | Ready-Mix Concrete Manufacturing |
| 327331 | Concrete Block and Brick Manufacturing |
| 327332 | Concrete Pipe Manufacturing |
| 327390 | Other Concrete Product Manufacturing |
| 332311 | Prefabricated Metal Building and Component Manufacturing |
| 332312 | Fabricated Structural Metal Manufacturing |
| 332313 | Plate Work Manufacturing |
| 332321 | Metal Window and Door Manufacturing |
| 332322 | Sheet Metal Work Manufacturing |
| 332323 | Ornamental and Architectural Metal Work Manufacturing |
| 333413 | Industrial and Commercial Fan and Blower and Air Purification Equipment Manufacturing |
| 333414 | Heating Equipment (except Warm Air Furnaces) Manufacturing |
| 333415 | Air-Conditioning and Warm Air Heating Equipment and Commercial and Industrial Refrigeration Equipment Manufacturing |
| 423310 | Lumber, Plywood, Millwork, and Wood Panel Merchant Wholesalers |
| 423320 | Brick, Stone, and Related Construction Material Merchant Wholesalers |

| 423330 | Roofing, Siding, and Insulation Material Merchant Wholesalers |
|--------|--|
| 423390 | Other Construction Material Merchant Wholesalers |
| 423710 | Hardware Merchant Wholesalers |
| 423720 | Plumbing and Heating Equipment and Supplies (Hydronics) Merchant Wholesalers |
| 423730 | Warm Air Heating and Air-Conditioning Equipment and Supplies Merchant Wholesalers |
| 423740 | Refrigeration Equipment and Supplies Merchant Wholesalers |
| 423810 | Construction and Mining (except Oil Well) Machinery and Equipment Merchant Wholesalers |
| 541310 | Architectural Services |
| 541320 | Landscape Architectural Services |
| 541330 | Engineering Services |
| 541340 | Drafting Services |
| 541350 | Building Inspection Services |
| 541360 | Geophysical Surveying and Mapping Services |
| 541370 | Surveying and Mapping (except Geophysical) Services |
| 541410 | Interior Design Services |
| 541420 | Industrial Design Services |
| | |

PUBLIC SERVICES AND INFRASTRUCTURE

| NAICS CODE | DESCRIPTION |
|------------|--|
| 221310 | Water Supply and Irrigation Systems |
| 221320 | Sewage Treatment Facilities |
| 237110 | Water and Sewer Line and Related Structures Construction |
| 211120 | Crude Petroleum Extraction |
| 211130 | Natural Gas Extraction |
| 212111 | Bituminous Coal and Lignite Surface Mining |
| 212112 | Bituminous Coal Underground Mining |
| 212113 | Anthracite Mining |

| 213111 | Drilling Oil and Gas Wells |
|--------|--|
| 213112 | Support Activities for Oil and Gas Operations |
| 213113 | Support Activities for Coal Mining |
| 221111 | Hydroelectric Power Generation |
| 221112 | Fossil Fuel Electric Power Generation |
| 221113 | Nuclear Electric Power Generation |
| 221114 | Solar Electric Power Generation |
| 221115 | Wind Electric Power Generation |
| 221116 | Geothermal Electric Power Generation |
| 221117 | Biomass Electric Power Generation |
| 221118 | Other Electric Power Generation |
| 221121 | Electric Bulk Power Transmission and Control |
| 221122 | Electric Power Distribution |
| 221210 | Natural Gas Distribution |
| 221330 | Steam and Air-Conditioning Supply |
| 237120 | Oil and Gas Pipeline and Related Structures Construction |
| 237130 | Power and Communication Line and Related Structures Construction |
| 324110 | Petroleum Refineries |
| 324191 | Petroleum Lubricating Oil and Grease Manufacturing |
| 324199 | All Other Petroleum and Coal Products Manufacturing |
| 333611 | Turbine and Turbine Generator Set Units Manufacturing |
| 333612 | Speed Changer, Industrial High-Speed Drive, and Gear Manufacturing |
| 333613 | Mechanical Power Transmission Equipment Manufacturing |
| 333618 | Other Engine Equipment Manufacturing |
| 334513 | Instruments and Related Products Manufacturing for Measuring, Displaying, and Controlling Industrial Process Variables |
| 335110 | Electric Lamp Bulb and Part Manufacturing |
| 335121 | Residential Electric Lighting Fixture Manufacturing |
| 335122 | Commercial, Industrial, and Institutional Electric Lighting Fixture Manufacturing |
| - | |

| 335129 | Other Lighting Equipment Manufacturing |
|--|---|
| 335311 | Power, Distribution, and Specialty Transformer Manufacturing |
| 335312 | Motor and Generator Manufacturing |
| 335313 | Switchgear and Switchboard Apparatus Manufacturing |
| 335314 | Relay and Industrial Control Manufacturing |
| 335911 | Storage Battery Manufacturing |
| 335912 | Primary Battery Manufacturing |
| 335921 | Fiber Optic Cable Manufacturing |
| 335929 | Other Communication and Energy Wire Manufacturing |
| 335931 | Current-Carrying Wiring Device Manufacturing |
| 335932 | Noncurrent-Carrying Wiring Device Manufacturing |
| 335991 | Carbon and Graphite Product Manufacturing |
| 335999 | All Other Miscellaneous Electrical Equipment and Component Manufacturing |
| 406440 | Dinalina Transportation of Crudo Oil |
| 486110 | Pipeline Transportation of Crude Oil |
| 486210 | Pipeline Transportation of Natural Gas |
| | |
| 486210 | Pipeline Transportation of Natural Gas |
| 486210 486910 | Pipeline Transportation of Natural Gas Pipeline Transportation of Refined Petroleum Products |
| 486210 486910 486990 | Pipeline Transportation of Natural Gas Pipeline Transportation of Refined Petroleum Products All Other Pipeline Transportation |
| 486210 486910 486990 237310 | Pipeline Transportation of Natural Gas Pipeline Transportation of Refined Petroleum Products All Other Pipeline Transportation Highway, Street, and Bridge Construction |
| 486210 486910 486990 237310 237990 | Pipeline Transportation of Natural Gas Pipeline Transportation of Refined Petroleum Products All Other Pipeline Transportation Highway, Street, and Bridge Construction Other Heavy and Civil Engineering Construction |
| 486210 486910 486990 237310 237990 488410 | Pipeline Transportation of Natural Gas Pipeline Transportation of Refined Petroleum Products All Other Pipeline Transportation Highway, Street, and Bridge Construction Other Heavy and Civil Engineering Construction Motor Vehicle Towing |
| 486210 486910 486990 237310 237990 488410 488490 | Pipeline Transportation of Refined Petroleum Products All Other Pipeline Transportation Highway, Street, and Bridge Construction Other Heavy and Civil Engineering Construction Motor Vehicle Towing Other Support Activities for Road Transportation |
| 486210 486910 486990 237310 237990 488410 488490 491110 | Pipeline Transportation of Refined Petroleum Products All Other Pipeline Transportation Highway, Street, and Bridge Construction Other Heavy and Civil Engineering Construction Motor Vehicle Towing Other Support Activities for Road Transportation Postal Service |
| 486210 486910 486990 237310 237990 488410 488490 491110 901149 | Pipeline Transportation of Refined Petroleum Products All Other Pipeline Transportation Highway, Street, and Bridge Construction Other Heavy and Civil Engineering Construction Motor Vehicle Towing Other Support Activities for Road Transportation Postal Service US Postal Service |
| 486210 486910 486990 237310 237990 488410 488490 491110 901149 901199 | Pipeline Transportation of Refined Petroleum Products All Other Pipeline Transportation Highway, Street, and Bridge Construction Other Heavy and Civil Engineering Construction Motor Vehicle Towing Other Support Activities for Road Transportation Postal Service US Postal Service Federal Government, Civilian, Excluding Postal Service |

OTHER MANUFACTURING

| NAICS CODE | DESCRIPTION |
|------------|---|
| 212210 | Iron Ore Mining |
| 212221 | Gold Ore Mining |
| 212222 | Silver Ore Mining |
| 212230 | Copper, Nickel, Lead, and Zinc Mining |
| 212291 | Uranium-Radium-Vanadium Ore Mining |
| 212299 | All Other Metal Ore Mining |
| 212311 | Dimension Stone Mining and Quarrying |
| 212312 | Crushed and Broken Limestone Mining and Quarrying |
| 212313 | Crushed and Broken Granite Mining and Quarrying |
| 212319 | Other Crushed and Broken Stone Mining and Quarrying |
| 212321 | Construction Sand and Gravel Mining |
| 212322 | Industrial Sand Mining |
| 212324 | Kaolin and Ball Clay Mining |
| 212325 | Clay and Ceramic and Refractory Minerals Mining |
| 212391 | Potash, Soda, and Borate Mineral Mining |
| 212392 | Phosphate Rock Mining |
| 212393 | Other Chemical and Fertilizer Mineral Mining |
| 212399 | All Other Nonmetallic Mineral Mining |
| 213114 | Support Activities for Metal Mining |
| 213115 | Support Activities for Nonmetallic Minerals (except Fuels) Mining |
| 311111 | Dog and Cat Food Manufacturing |
| 311119 | Other Animal Food Manufacturing |
| 312230 | Tobacco Manufacturing |
| 313110 | Fiber, Yarn, and Thread Mills |
| 313210 | Broadwoven Fabric Mills |
| 313220 | Narrow Fabric Mills and Schiffli Machine Embroidery |

| 313230 | Nonwoven Fabric Mills |
|--------|---|
| 313240 | Knit Fabric Mills |
| 313310 | Textile and Fabric Finishing Mills |
| 313320 | Fabric Coating Mills |
| 314110 | Carpet and Rug Mills |
| 314120 | Curtain and Linen Mills |
| 314910 | Textile Bag and Canvas Mills |
| 314994 | Rope, Cordage, Twine, Tire Cord, and Tire Fabric Mills |
| 314999 | All Other Miscellaneous Textile Product Mills |
| 315110 | Hosiery and Sock Mills |
| 315190 | Other Apparel Knitting Mills |
| 315210 | Cut and Sew Apparel Contractors |
| 315220 | Men's and Boys' Cut and Sew Apparel Manufacturing |
| 315240 | Women's, Girls', and Infants' Cut and Sew Apparel Manufacturing |
| 315280 | Other Cut and Sew Apparel Manufacturing |
| 315990 | Apparel Accessories and Other Apparel Manufacturing |
| 316110 | Leather and Hide Tanning and Finishing |
| 316210 | Footwear Manufacturing |
| 316992 | Women's Handbag and Purse Manufacturing |
| 316998 | All Other Leather Good and Allied Product Manufacturing |
| 321113 | Sawmills |
| 321114 | Wood Preservation |
| 321211 | Hardwood Veneer and Plywood Manufacturing |
| 321212 | Softwood Veneer and Plywood Manufacturing |
| 321213 | Engineered Wood Member (except Truss) Manufacturing |
| 321214 | Truss Manufacturing |
| 321219 | Reconstituted Wood Product Manufacturing |
| 321911 | Wood Window and Door Manufacturing |

| 321912 | Cut Stock, Resawing Lumber, and Planing |
|--------|---|
| 321918 | Other Millwork (including Flooring) |
| 321920 | Wood Container and Pallet Manufacturing |
| 321991 | Manufactured Home (Mobile Home) Manufacturing |
| 321992 | Prefabricated Wood Building Manufacturing |
| 321999 | All Other Miscellaneous Wood Product Manufacturing |
| 322110 | Pulp Mills |
| 322121 | Paper (except Newsprint) Mills |
| 322122 | Newsprint Mills |
| 322130 | Paperboard Mills |
| 322211 | Corrugated and Solid Fiber Box Manufacturing |
| 322212 | Folding Paperboard Box Manufacturing |
| 322219 | Other Paperboard Container Manufacturing |
| 322220 | Paper Bag and Coated and Treated Paper Manufacturing |
| 322230 | Stationery Product Manufacturing |
| 322291 | Sanitary Paper Product Manufacturing |
| 322299 | All Other Converted Paper Product Manufacturing |
| 324121 | Asphalt Paving Mixture and Block Manufacturing |
| 324122 | Asphalt Shingle and Coating Materials Manufacturing |
| 325110 | Petrochemical Manufacturing |
| 325130 | Synthetic Dye and Pigment Manufacturing |
| 325180 | Other Basic Inorganic Chemical Manufacturing |
| 325211 | Plastics Material and Resin Manufacturing |
| 325212 | Synthetic Rubber Manufacturing |
| 325220 | Artificial and Synthetic Fibers and Filaments Manufacturing |
| 325611 | Soap and Other Detergent Manufacturing |
| 325612 | Polish and Other Sanitation Good Manufacturing |
| 325613 | Surface Active Agent Manufacturing |
| | |

| 325620 | Toilet Preparation Manufacturing |
|--------|---|
| 325910 | Printing Ink Manufacturing |
| 325991 | Custom Compounding of Purchased Resins |
| 325992 | Photographic Film, Paper, Plate, and Chemical Manufacturing |
| 325998 | All Other Miscellaneous Chemical Product and Preparation Manufacturing |
| 326111 | Plastics Bag and Pouch Manufacturing |
| 326112 | Plastics Packaging Film and Sheet (including Laminated) Manufacturing |
| 326113 | Unlaminated Plastics Film and Sheet (except Packaging) Manufacturing |
| 326121 | Unlaminated Plastics Profile Shape Manufacturing |
| 326122 | Plastics Pipe and Pipe Fitting Manufacturing |
| 326130 | Laminated Plastics Plate, Sheet (except Packaging), and Shape Manufacturing |
| 326140 | Polystyrene Foam Product Manufacturing |
| 326150 | Urethane and Other Foam Product (except Polystyrene) Manufacturing |
| 326160 | Plastics Bottle Manufacturing |
| 326191 | Plastics Plumbing Fixture Manufacturing |
| 326199 | All Other Plastics Product Manufacturing |
| 326211 | Tire Manufacturing (except Retreading) |
| 326212 | Tire Retreading |
| 326220 | Rubber and Plastics Hoses and Belting Manufacturing |
| 326291 | Rubber Product Manufacturing for Mechanical Use |
| 326299 | All Other Rubber Product Manufacturing |
| 327110 | Pottery, Ceramics, and Plumbing Fixture Manufacturing |
| 327120 | Clay Building Material and Refractories Manufacturing |
| 327211 | Flat Glass Manufacturing |
| 327212 | Other Pressed and Blown Glass and Glassware Manufacturing |
| 327213 | Glass Container Manufacturing |
| 327215 | Glass Product Manufacturing Made of Purchased Glass |
| 327410 | Lime Manufacturing |
| | |

| 327420 | Gypsum Product Manufacturing |
|--------|---|
| 327910 | Abrasive Product Manufacturing |
| 327991 | Cut Stone and Stone Product Manufacturing |
| 327992 | Ground or Treated Mineral and Earth Manufacturing |
| 327993 | Mineral Wool Manufacturing |
| 327999 | All Other Miscellaneous Nonmetallic Mineral Product Manufacturing |
| 331110 | Iron and Steel Mills and Ferroalloy Manufacturing |
| 331210 | Iron and Steel Pipe and Tube Manufacturing from Purchased Steel |
| 331221 | Rolled Steel Shape Manufacturing |
| 331222 | Steel Wire Drawing |
| 331313 | Alumina Refining and Primary Aluminum Production |
| 331314 | Secondary Smelting and Alloying of Aluminum |
| 331315 | Aluminum Sheet, Plate, and Foil Manufacturing |
| 331318 | Other Aluminum Rolling, Drawing, and Extruding |
| 331410 | Nonferrous Metal (except Aluminum) Smelting and Refining |
| 331420 | Copper Rolling, Drawing, Extruding, and Alloying |
| 331491 | Nonferrous Metal (except Copper and Aluminum) Rolling, Drawing, and Extruding |
| 331492 | Secondary Smelting, Refining, and Alloying of Nonferrous Metal (except Copper and Aluminum) |
| 331511 | Iron Foundries |
| 331512 | Steel Investment Foundries |
| 331513 | Steel Foundries (except Investment) |
| 331523 | Nonferrous Metal Die-Casting Foundries |
| 331524 | Aluminum Foundries (except Die-Casting) |
| 331529 | Other Nonferrous Metal Foundries (except Die-Casting) |
| 332111 | Iron and Steel Forging |
| 332112 | Nonferrous Forging |
| 332114 | Custom Roll Forming |
| 332117 | Powder Metallurgy Part Manufacturing |
| | |

| 332119 | Metal Crown, Closure, and Other Metal Stamping (except Automotive) |
|--------|--|
| 332215 | Metal Kitchen Cookware, Utensil, Cutlery, and Flatware (except Precious) Manufacturing |
| 332216 | Saw Blade and Handtool Manufacturing |
| 332410 | Power Boiler and Heat Exchanger Manufacturing |
| 332420 | Metal Tank (Heavy Gauge) Manufacturing |
| 332431 | Metal Can Manufacturing |
| 332439 | Other Metal Container Manufacturing |
| 332510 | Hardware Manufacturing |
| 332618 | Other Fabricated Wire Product Manufacturing |
| 332710 | Machine Shops |
| 332721 | Precision Turned Product Manufacturing |
| 332722 | Bolt, Nut, Screw, Rivet, and Washer Manufacturing |
| 332811 | Metal Heat Treating |
| 332812 | Metal Coating, Engraving (except Jewelry and Silverware), and Allied Services to Manufacturers |
| 332813 | Electroplating, Plating, Polishing, Anodizing, and Coloring |
| 332991 | Ball and Roller Bearing Manufacturing |
| 332996 | Fabricated Pipe and Pipe Fitting Manufacturing |
| 332999 | All Other Miscellaneous Fabricated Metal Product Manufacturing |
| 333111 | Farm Machinery and Equipment Manufacturing |
| 333112 | Lawn and Garden Tractor and Home Lawn and Garden Equipment Manufacturing |
| 333120 | Construction Machinery Manufacturing |
| 333131 | Mining Machinery and Equipment Manufacturing |
| 333132 | Oil and Gas Field Machinery and Equipment Manufacturing |
| 333241 | Food Product Machinery Manufacturing |
| 333242 | Semiconductor Machinery Manufacturing |
| 333243 | Sawmill, Woodworking, and Paper Machinery Manufacturing |
| 333244 | Printing Machinery and Equipment Manufacturing |
| 333249 | Other Industrial Machinery Manufacturing |
| _ | |

| - | |
|--------|---|
| 333316 | Photographic and Photocopying Equipment Manufacturing |
| 333318 | Other Commercial and Service Industry Machinery Manufacturing |
| 333511 | Industrial Mold Manufacturing |
| 333514 | Special Die and Tool, Die Set, Jig, and Fixture Manufacturing |
| 333515 | Cutting Tool and Machine Tool Accessory Manufacturing |
| 333517 | Machine Tool Manufacturing |
| 333519 | Rolling Mill and Other Metalworking Machinery Manufacturing |
| 333912 | Air and Gas Compressor Manufacturing |
| 333914 | Measuring, Dispensing, and Other Pumping Equipment Manufacturing |
| 333921 | Elevator and Moving Stairway Manufacturing |
| 333922 | Conveyor and Conveying Equipment Manufacturing |
| 333923 | Overhead Traveling Crane, Hoist, and Monorail System Manufacturing |
| 333924 | Industrial Truck, Tractor, Trailer, and Stacker Machinery Manufacturing |
| 333991 | Power-Driven Handtool Manufacturing |
| 333992 | Welding and Soldering Equipment Manufacturing |
| 333993 | Packaging Machinery Manufacturing |
| 333994 | Industrial Process Furnace and Oven Manufacturing |
| 333995 | Fluid Power Cylinder and Actuator Manufacturing |
| 333996 | Fluid Power Pump and Motor Manufacturing |
| 333997 | Scale and Balance Manufacturing |
| 333999 | All Other Miscellaneous General Purpose Machinery Manufacturing |
| 335210 | Small Electrical Appliance Manufacturing |
| 335220 | Major Household Appliance Manufacturing |
| 337110 | Wood Kitchen Cabinet and Countertop Manufacturing |
| 337121 | Upholstered Household Furniture Manufacturing |
| 337122 | Nonupholstered Wood Household Furniture Manufacturing |
| 337124 | Metal Household Furniture Manufacturing |
| 337125 | Household Furniture (except Wood and Metal) Manufacturing |
| _ | |

| 337127 | Institutional Furniture Manufacturing |
|--------|--|
| 337211 | Wood Office Furniture Manufacturing |
| 337212 | Custom Architectural Woodwork and Millwork Manufacturing |
| 337214 | Office Furniture (except Wood) Manufacturing |
| 337215 | Showcase, Partition, Shelving, and Locker Manufacturing |
| 337910 | Mattress Manufacturing |
| 337920 | Blind and Shade Manufacturing |
| 339910 | Jewelry and Silverware Manufacturing |
| 339920 | Sporting and Athletic Goods Manufacturing |
| 339930 | Doll, Toy, and Game Manufacturing |
| 339940 | Office Supplies (except Paper) Manufacturing |
| 339950 | Sign Manufacturing |
| 339991 | Gasket, Packing, and Sealing Device Manufacturing |
| 339992 | Musical Instrument Manufacturing |
| 339993 | Fastener, Button, Needle, and Pin Manufacturing |
| 339994 | Broom, Brush, and Mop Manufacturing |
| 339995 | Burial Casket Manufacturing |
| 339999 | All Other Miscellaneous Manufacturing |
| | · |

OTHER SERVICES

| NAICS CODE | DESCRIPTION |
|------------|---|
| 485111 | Mixed Mode Transit Systems |
| 485112 | Commuter Rail Systems |
| 485113 | Bus and Other Motor Vehicle Transit Systems |
| 485119 | Other Urban Transit Systems |
| 485210 | Interurban and Rural Bus Transportation |
| 485991 | Special Needs Transportation |

| 485999 | All Other Transit and Ground Passenger Transportation |
|--------|---|
| 532210 | Consumer Electronics and Appliances Rental |
| 532281 | Formal Wear and Costume Rental |
| 532282 | Video Tape and Disc Rental |
| 532283 | Home Health Equipment Rental |
| 532289 | All Other Consumer Goods Rental |
| 532310 | General Rental Centers |
| 562111 | Solid Waste Collection |
| 562112 | Hazardous Waste Collection |
| 562119 | Other Waste Collection |
| 562211 | Hazardous Waste Treatment and Disposal |
| 562212 | Solid Waste Landfill |
| 562213 | Solid Waste Combustors and Incinerators |
| 562219 | Other Nonhazardous Waste Treatment and Disposal |
| 562910 | Remediation Services |
| 562920 | Materials Recovery Facilities |
| 562991 | Septic Tank and Related Services |
| 562998 | All Other Miscellaneous Waste Management Services |
| 722514 | Cafeterias, Grill Buffets, and Buffets |
| 811111 | General Automotive Repair |
| 811112 | Automotive Exhaust System Repair |
| 811113 | Automotive Transmission Repair |
| 811118 | Other Automotive Mechanical and Electrical Repair and Maintenance |
| 811121 | Automotive Body, Paint, and Interior Repair and Maintenance |
| 811122 | Automotive Glass Replacement Shops |
| 811191 | Automotive Oil Change and Lubrication Shops |
| 811192 | Car Washes |
| 811198 | All Other Automotive Repair and Maintenance |
| | |

| 811310 | Commercial and Industrial Machinery and Equipment (except Automotive and Electronic) Repair and Maintenance |
|--------|---|
| 811411 | Home and Garden Equipment Repair and Maintenance |
| 811412 | Appliance Repair and Maintenance |
| 811420 | Reupholstery and Furniture Repair |
| 811430 | Footwear and Leather Goods Repair |
| 811490 | Other Personal and Household Goods Repair and Maintenance |
| 812111 | Barber Shops |
| 812112 | Beauty Salons |
| 812113 | Nail Salons |
| 812191 | Diet and Weight Reducing Centers |
| 812199 | Other Personal Care Services |
| 812210 | Funeral Homes and Funeral Services |
| 812220 | Cemeteries and Crematories |
| 812310 | Coin-Operated Laundries and Drycleaners |
| 812320 | Drycleaning and Laundry Services (except Coin-Operated) |
| 812331 | Linen Supply |
| 812332 | Industrial Launderers |
| 812910 | Pet Care (except Veterinary) Services |
| 812921 | Photofinishing Laboratories (except One-Hour) |
| 812922 | One-Hour Photofinishing |
| 812930 | Parking Lots and Garages |
| 812990 | All Other Personal Services |
| 813110 | Religious Organizations |
| 813211 | Grantmaking Foundations |
| 813212 | Voluntary Health Organizations |
| 813219 | Other Grantmaking and Giving Services |
| 813311 | Human Rights Organizations |
| 813312 | Environment, Conservation and Wildlife Organizations |
| _ | |

| 813319 | Other Social Advocacy Organizations |
|--------|---|
| 813410 | Civic and Social Organizations |
| 813910 | Business Associations |
| 813920 | Professional Organizations |
| 813930 | Labor Unions and Similar Labor Organizations |
| 813940 | Political Organizations |
| 813990 | Other Similar Organizations (except Business, Professional, Labor, and Political Organizations) |
| 814110 | Private Households |
| | |